

BONUS

ITM ALUMINIUM TWIN TANK COMPRESSOR

- 16L Aluminium Tank
- 2.0hp 240V motor
- Will run 2x framing or 3x finishing nailers continuously
- Ultra compact design fits in most utes with hard cover
- 135psi Max. Pressure
- 67dB Noise



PART NO.	FREE AIR DELIVERY	WEIGHT
TM350-20016	125 L/min	26.4kg

NEW

ITM 4200PSI SURFACE CLEANING KIT

- Package including 4200psi Honda Powered Pressure Washer, plus 21" Surface Cleaner
- Dual stainless steel water jets
- 4 solid swivel castor wheels
- 13hp Honda GX390 engine 🚮
- Max Pressure 4200psi
- AR Triplex Pump
- Quick connect nozzles: 0°, 15°, 25°, 40°, Soap



PART NO.	ENGINE	HOSE LENGTH
TM542-4200K1	13hp GX390	15m

BONUS

ITM 200MM GRINDER WITH BELT GRINDING ATTACHMENT

- Powerful 600W induction motor
- Genuine Multitool PO362 Linishing Attachment with 915 x 50mm belt
- 178mm disc
- 200 x 25mm grinding wheel
- Large eyes shield
- Capacitor start and run motor



GRINDING WHEEL SIZE MOTOR 200mm (8") 600W, 240V

\$499

PART NO. P0362-200

COLD CUT SAW PRO KIT - CERMET

√ Stainless Steel
√ Mild Steel
√ Aluminium

✓ Thin Material ✓ Thick Material

2 Blade kit:

66 tooth T.C.T. blade

- 110 tooth cermet carbide blade for stainless steel

Saves time & money giving cool cuts that need little to no finishing, eliminating any need for grinding or cool down time

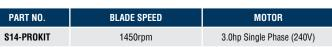
BELT SIZE

915 x 50mm (36" x 2")

Fully enclosed retractable guard increases user safety

- Heavy-duty vice: 90° 45°
- Pipe vice attachment
- Maximum material dimensions: 90° - 120 x 120mm

45° - 120 x 90mm



OUR LEADING BRANDS:

















^{\$}995

15TH SEPTEMBER TO 31ST DECEMBER



MAGNETIC BASE DRILLING MACHINES

- Australia's most comprehensive range of magnetic base drilling machines, cutters and accessories.
- With our wide range of machine styles, sizes and designs, there is a Holemaker machine to suit every application.
- Reliable and durable European made machines
- Value for money that far exceeds any other brand on the market
- Over 20 different models of magnetic base drilling machines, stocked in Australia!
- Over 25 years of product development

TOP SELLER

Holemaker

HOLEMAKER PRO 35 MAGNETIC BASE DRILL

- Quality, Compact & Robust European Made Machine
- Lightweight, only 10kg!
- Ideal for onsite & overhead tasks
- Capacity (diameter) 35mm
- Capacity (depth) 52mm
- Gravity feed coolant system with magnetically attached bottle
- Low maintenance
- Dual rail slide system
- Plastic carry case

	1118
1	
1	

·\$1149

PART NO.	CAPACITY	WEIGHT
HMPR035	35 x 52mm	10kg

Holemaker

HOLEMAKER PRO 36AD MAGNETIC BASE DRILL

- European made
- Ultra low profile
- 176mm constant working height
- Lightweight, only 9.5kg!
- Capacity (diameter) 36mm
- Capacity (depth) 30mm
- Utilises standard 3/4" shank cutters



·\$2369

PART NO.	CAPACITY	WEIGHT
HMPR036AD	36 x 30mm	9.5kg

HOLEMAKER PRO **55 MAGNETIC BASE DRILL**

- Durable & Versatile European Made Machine
- Lightweight, only 15.5kg
- Large 165mm stroke
- Capacity (diameter) 55mm
- Capacity (depth) 75mm
- Gravity feed coolant system with magnetically attached bottle
- Optional twist drill chuck
- Plastic carry case





PART NO.	CAPACITY	WEIGHT
HMPR055	55 x 75mm	15.5kg

HOLEMAKER PRO 42 MAGNETIC BASE DRILL

- Durable & Versatile European Made Machine
- Lightweight, only 12.5kg
- Large 165mm stroke
- Capacity (diameter) 42mm
- Capacity (depth) 52mm
- Gravity feed coolant system with magnetically attached bottle
- Optional twist drill chuck
- Plastic carry case



PART NO.	CAPACITY	WEIGHT
HMPRO42	42 x 52mm	12.5kg

HOLEMAKER PRO 52-MT2 MAGNETIC BASE DRILL

- Versatile & Multi-Purpose, European Made Machine
- #2 Morse taper spindle, for use with drill chucks, taper shank drills, reamers etc., as well as annular cutters
- 2-speed gearbox
- Capacity (diameter) 52mm
- Capacity (depth) 52mm
- Lightweight 16.5kg
- Plastic carry case



PART NO.	CAPACITY	HEIGHT
HMPR052-MT2	52 x 52mm	16.5kg

HOLEMAKER PRO **65 MAGNETIC BASE DRILL**

- A Steel Fabricators Work-Horse, designed just for use with Annular Cutters.
- Dual Rail slide system provides extremely good cutter life by minimising movement
- 2-speed gearbox
- Capacity (diameter) 65mm
- Capacity (depth) 75mm
- Powerful 1500W motor
- Lightweight, only 17kg
- Plastic case





PART NO.	CAPACITY	WEIGHT
HMPRO65	65 x 75mm	17kg



MAGNETIC BASE DRILLING MACHINES

HOLEMAKER SPECIAL 60 MAGNETIC BASE DRILL

- #2 Morse taper
- European made
- Capacity (diameter) 60mm
- Capacity (depth) 75mm
- 23mm #2MT drill bit capacity
- M20 Tapping Capacity
- 2-speed variable & reversing
- Powerful 1500W Italian motor
- Electronic clutch
- Overload and overheat protection
- Tilt sensor
- 360-degree visual monitoring system
- Intuitive top mount control panel
- Very light weight 17kg



Holemaker

Holemaker

PART NO.	CAPACITY	WEIGHT
HMSPECIAL60	60 x 75mm	17kg

HOLEMAKER SPECIAL 110 **MAGNETIC BASE DRILL**

- #3 Morse taper spindle
- European made
- Capacity (diameter) 120mm
- Capacity (depth) 110mm
- 32mm #3MT drill bit capacity
- M30 Tapping capacity
- 4-speed variable & reversing
- Powerful 2150W Italian motor
- Electronic clutch
- Overload and overheat protection
- Tilt sensor
- 360-degree visual monitoring system
- Intuitive top mount control panel
- Very light weight 25kg



PART NO.	CAPACITY	WEIGHT
HMSPECIAL110	19.05mm	25kg

HOLEMAKER GOLD SERIES ANNULAR CUTTERS

- Available in sizes 12 60mm diameter
- Available in 25, 50 & 75mm depth of cut
- Titanium nitride coating
- Universal shank

AT2225

AT2425

- M2AL high speed steel material
- Multi-cut geometry

FROM \$60 25_{MM} DEPTH

20111111 221 111		
PART NO.	DIAMETER	PRICE
AT1225	12mm	\$60.00
AT1425	14mm	\$60.00
AT1625	16mm	\$66.00
AT1825	18mm	\$68.00
AT2025	20mm	\$72.00

22mm

24mm

\$82.00

\$90.00

Holemaker

FROM



50мм DEPTH

PART NO.	DIAMETER	PRICE
AT1250	12mm	\$76.00
AT1450	14mm	\$76.00
AT1650	16mm	\$80.00
AT1850	18mm	\$84.00
AT2050	20mm	\$96.00
AT2250	22mm	\$105.00
AT2450	24mm	\$115.00

HOLEMAKER SPECIAL 80

MAGNETIC BASE DRILL

- #3 Morse taper spindle
- European made
- Capacity (diameter) 80mm
- Capacity (depth) 110mm
- 25mm #3MT drill bit capacity
- M24 Tapping capacity
- 2-speed variable & reversing
- Powerful 1500W Italian motor
- Electronic clutch
- Overload and overheat protection
- Tilt sensor
- 360-degree visual monitoring system
- Intuitive top mount control panel
- Very light weight 18kg



Holemaker

Holemaker

PART NO.	CAPACITY	WEIGHT
HMSPECIAL80	80 x 110mm	18kg

HOLEMAKER SPECIAL 140 **MAGNETIC BASE DRILL**

- #4 Morse taper spindle
- European made
- Capacity (diameter) 150mm
- Capacity (depth) 110mm
- 47mm #4MT drill bit capacity
- M42 Tapping capacity
- 4-speed variable reversing
- Powerful 2150W Italian motor
- Electronic clutch
- Overload and overheat protection
- Tilt sensor
- 360-degree visual monitoring system
- Intuitive top mount control panel
- Very light weight 31kg

,	·*6739
Υ	WEIGHT
	2110

PART NO.	CAPACITY	WEIGHT
HMSPECIAL140	19.05mm	31kg

HOLEMAKER MAX T.C.T. SERIES ANNULAR CUTTERS

- Available in sizes 12 200mm diameter
- Available in 35mm, 50mm, 75mm, 100mm, 150mm & 200mm depth of cut
- Suitable for drilling hard steels
- Less susceptible to breakage than standard HSS cutters, especially in larger diameters

FROM

50мм DEPTH

PART NO.	DIAMETER	PRICE
MAX50-12	12mm	\$135.00
MAX50-14	14mm	\$135.00
MAX50-16	16mm	\$145.00
MAX50-18	18mm	\$150.00
MAX50-20	20mm	\$150.00
MAX50-22	22mm	\$150.00
MAX50-24	24mm	\$170.00





75MM DEPTH

FROM \$260

PART NO.	DIAMETER	PRICE
MAX75-14	14mm	\$260.00
MAX75-16	16mm	\$260.00
MAX75-18	18mm	\$260.00
MAX75-20	20mm	\$260.00
MAX75-22	22mm	\$280.00
MAX75-24	24mm	\$280.00
MAX75-26	26mm	\$305.00



METAL CUTTING SAWS

ITM 125MM CAPACITY **BANDSAW**

- Swivel head
- 0° to 60° Mitre cutting capacity
- ON/OFF Trigger switch control
- Automatic shut-off at end of cut
- Emergency stop button
- Comes complete with blade
- Bed Height: 100mm
- Weight: 22 kg
- Made in Taiwan
- Blade Speeds: Variable 23 to 75 mpm
- Rectangular Capacity 90°: 120 x 120mm
- Square Cut Capacity 90°: 120 x 120mm
- Square Cut Capacity 45°: 70 x 70mm



·\$1119

PART NO.	BLADE SIZE	MOTOR
UE125DV	13mm x 0.65mm x 1440mm	300W Single Phase (240V)

ITM 170MM X 170MM CAPACITY SWIVEL HEAD BANDSAW

- Swivel head 0° to 60°
- Hydraulic down feed
- Blade Size: 19mm x 0.9mm x 2110mm
- Bed Height: 895mm
- Weight: 156kg
- Made in Taiwan
- Rectangular Capacity 90°: 210 x 95mm
- Square Cut Capacity 90°: 170 x 170mm
- Square Cut Capacity 45°: 110 x 110mm



PART NO.	BLADE SPEED	MOTOR
WP210SH-1	Single Speed 80 mpm	1hp Single Phase (240V)
WP210SH-3	2 Speed 40 / 80 mpm	1hp Three Phase (415V)

ITM 260MM X 105MM CAPACITY 2-WAY SWIVE HEAD BANDSAW

- Dual direction heavy-duty vice
- Incorporated recirculating coolant system
- Brass chip brush
- Adjustable material stop
- Safety emergency stop switch
- 2 way swivel head 0° to 60°(R), 0° to 45°(L)
- Hydraulic down feed
- Blade Size: 27mm x 0.9mm x 2460mm
- Bed Height: 900mm
- Weight: 285kg
- Made in Taiwan
- Rectangular Capacity 90°: 260 x 105mm
- Square Cut Capacity 90°: 215 x 215mm
- Square Cut Capacity 45°: 145 x 145mm

PART NO.	BLADE SPEED	MOTOR
WP275DS-1	Single Speed 72 mpm	1.5hp Single Phase (240V)
WP275DS-3	2 Speed 36 / 72 mpm	1.5hp Three Phase (415V)

ІТМ ЗООММ Х 180MM CAPACITY BANDSAW

- Horizontal & vertical cutting bandsaw
- Swivel vice, 0° to 45°
- Hydraulic downfeed
- Incorporated recirculating coolant system.
- Non-voltage return ON/OFF switch & emergency stop switch
- Bed Height: 572mm
- Weight: 130kg
- Made in Taiwan
- Blade Speed: 4 Speed 22 / 33 / 45 / 65mpm
- Rectangular Capacity 90°: 300 x 180mm Square Cut Capacity 90°: 180 x 180mm
- Square Cut Capacity 45°: 110 x 110mm



PART NO.	BLADE SIZE	MOTOR
UE712A	19mm x 0.9mm x 2360mm	1.0hp Single Phase (240V)

ITM 220MM X 220MN CAPACITY SWIVEL HEAD BANDSAW

- Swivel head 0° to 60°
- Hydraulic down feed
- Blade Size: 19mm x 0.9mm x 2110mm
- Bed Height: 895mm
- Weight: 156kg
- Made in Taiwan
- Rectangular Capacity 90°: 260 x 110mm
- Square Cut Capacity 90°: 215 x 215mm
- Square Cut Capacity 45°: 145 x 145mm



PART NO.	BLADE SPEED	MOTOR
WP270SH-1	Single Speed 80 mpm	1hp Single Phase (240V)
WP270SH-3	2 Speed 40 / 80 mpm	1hp Three Phase (415V)

ITM 310MM X 165MM CAPACITY 2-WAY SWIVEL HEA **BANDSAW**

- 2 way swivel head 0° to 60°(R), 0° to 45°(L)
- Hydraulic down feed
- Incorporated recirculating coolant system
- Brass chip brush
- Adjustable material stop
- Safety emergency stop switch.
- Blade Speed: 2 Speed 36 / 72mpm
- Bed Height: 895mm
- Weight: 302kg
- Made in Taiwan
- Rectangular Capacity 90°: 310 x 165mm
- Square Cut Capacity 90°: 235 x 235mm
- Square Cut Capacity 45°: 185 x 185mm



PART NO.	BLADE SIZE	MOTOR
WP310DS-3	27mm x 0.9mm x 2725mm	2.0hp Three Phase (415V)

^{\$}5995



METAL CUTTING SAWS

ITM 350MM X 250MM CAPACITY BANDSAW

2 way swivel head 0° to 60°(R), 0° to 45°(L)

- Hydraulic down feed
- Blade Speed: 2 Speed 36 / 72mpm
- Bed Height: 890mm
- Weight: 410kg
- Made in Taiwan
- Recirculating coolant system.
- Brass chip brush
- Safety emergency stop switch
- Rectangular Capacity 90°: 350 x 250mm
- Square Cut Capacity 90°: 260 x 260mm
- Square Cut Capacity 45°: 165 x 165mm



PART NO.	BLADE SIZE	MOTOR
WE350DS	27mm x 0.9mm x 3160m	2.0hp Three Phase (415V)

ITM 350MM X 250MM CAPACITY SEMI-AUTO BANDSAW

- Semi-automatic function
- 2 way swivel head 0° to 60°(R), 0° to 45°(L)
- Dual direction heavy-duty vice
- Hydraulic blade tension gauge
- Recirculating coolant system
- Brass chip brush
- Remote emergency stop non-voltage return safety switch
- Bed Height: 890mm
- Weight: 530kg
- Made in Taiwan
- Blade Speed: 2 Speed 36 / 72mpm
- Rectangular Capacity 90°: 350 x 250mm
- Square Cut Capacity 90°: 260 x 260mm

Square Cut Capacity 45°: 165 x 165mm



PART NO.	BLADE SIZE	MOTOR
WE350DSA-3	27mm x 0.9mm x 3160mm	2.0hp Three Phase (415V)

ITM 350MM COLD CUT SAW PRO KIT - CERMET

- ✓ Stainless Steel ✓ Mild Steel ✓ Aluminium
- ✓ Thin Material
 ✓ Thick Material
- 2 Blade kit
- 66 tooth T.C.T. blade
- 110 tooth cermet carbide blade for stainless steel
- Saves time & money giving cool cuts that need little to no finishing, eliminating any need for grinding or cool down time.
- Fully enclosed retractable guard increases user safety
- Heavy-duty vice: 90° 45°
- Pipe vice attachment
- Maximum material dimensions:
 - 90° 120 x 120mm 45° - 120 x 90mm





PART NO.	BLADE SPEED	MOTOR
S14-PROKIT	1450rpm	3.0hp Single Phase (240V)

ITM 350MM CERMET CARBIDE TIPPED BLADES

- Up to 3 times longer life than standard metal cutting T.C.T. blades
- Saves time & money, giving cool cuts that need little to no finishing
- Cuts mild steel & stainless





\$259

PART NO.	TEETH	DESCRIPTION	PRICE
SSBL350-CERMET64	64	General Use	\$259
SSBL350-CERMET110	110	Thin Materials	\$289

ITM ROLLER CONVEYORS

- Conveyor lengths and stands sold separately
- ITM recommends 2 stands per conveyor for 1.5m length, and 3 stands for 3.0m length
- End stops also available (pictured)



3000MM LENGTH

Part No.	Roller Width	Roller Diameter	Capacity Per Roller	Price
RS300X3	300mm	50mm	150kg	\$580
R\$450X3	450mm	50mm	110kg	\$725
RS600X3	600mm	60mm	100kg	\$970

STANDS

· Adjustable Height 715mm to 1050mm

Part No.	Width	Price
RS300	300mm	\$110
RS450	450mm	\$115
RS600	600mm	\$130





Part No.	Roller Width	Adjustable Height	Number Rollers	Price
RS-002	352mm	580 - 980mm	1	\$175
RS-005	128mm	560 - 960mm	2	\$175

15TH SEPTEMBER TO 31ST DECEMBER



METAL CUTTING SAWS

MACC 250MM X 155MM **BANDSAW**

- Swivel head 0° to 60°
- Hydraulic down feed
- Made in Italy
- Weight: 230kg
- Recirculating coolant system
- Blade Size: 27mm x 0.9mm x 2450mm
- Rectangular Capacity 90°: 250 x 155mm
- Square Cut Capacity 90°: 215 x 215mm
- Square Cut Capacity 45°(R): 150 x 150mm





PART NO.	BLADE SPEED	MOTOR
MB-280CSO-1	Single Speed 64 mpm	1.5hp Single Phase (240V)
MB-280CSO-3	2 Speed 32 / 66 mpm	1.5hp Three Phase (415V)

MACC **330MM X 220MM BANDSAW**

- 2 way swivel head
- 0° to 60° Right, 0° to 45° Left Dual direction heavy-duty vice
- Hydraulic down feed
- Weight: 365kg
- Recirculating coolant system
- Blade Size: 27mm x 0.9mm x 3010mm



PART NO.	BLADE SPEED	MOTOR
MB-335CSO-1	Single Speed 75 mpm	1.5hp Single Phase (240V)
MB-335CSO-3	2 Speed 38 / 78 mpm	1.5hp Three Phase (415V)

MACC **400MM X 200MM BANDSAW**

- 2 way swivel head 0° to 60° Right, 0° to 45° Left
- Dual direction heavy-duty vice
- Hydraulic down feed
- Weight: 530kg

MACC

- Recirculating coolant system
- Blade Size: 27mm x 0.9mm x 3200mm
- Rectangular Capacity 90°: 400 x 200mm
- Square Cut Capacity 90°: 280 x 280mm
- Square Cut Capacity 45° (R): 220 x 220mm



		10,730
PART NO.	BLADE SPEED	MOTOR
MB411CSO-3	2 Speed 38 / 77 mpm	2.0hp Three Phase (415V)

MACC **300MM X 170MM** BANDSAW

- Swivel head 0° to 60°
- Hydraulic down feed
- Weight: 320kg
- Recirculating coolant system
- Blade Size: 27mm x 0.9mm x 2825mm
- Rectangular Capacity 90°: 300 x 170mm
- Square Cut Capacity 90°: 220 x 220mm
- Square Cut Capacity 45°(R): 180 x 180mm



PART NO.	BLADE SPEED	MOTOR
MB-320CSO-1	Single Speed 69 mpm	1.5hp Single Phase (240V)
MB-320CSO-3	2 Speed 35 / 71 mpm	1.5hp Three Phase (415V)

MACC SEMI-AUTOMATIC 330MM X 220MM **BANDSAW**

- Semi-Auto Functions
- 2 way swivel head
- 0° to 60° Right, 0° to 45° Left Dual direction heavy-duty vice
- Weight: 415kg
- Recirculating coolant system
- Blade Size: 27mm x 0.9mm x 3010mm
- Rectangular Capacity 90°: 330 x 220mm Square Cut Capacity 90°: 250 x 250mm
- Square Cut Capacity 45° (R): 210 x 210mm





MACC **SEMI-AUTOMATIC 400MM X 200MM BANDSAW**

- Semi-Auto Functions
- 2 way swivel head 0° to 60° Right. 0° to 45° Left
- Dual direction heavy-duty vice
- Weight: 575kg
- Recirculating coolant system
- Blade Size: 27mm x 0.9mm x 3200mm
- Rectangular Capacity 90°: 400 x 200mm
- Square Cut Capacity 90°: 280 x 280mm
- Square Cut Capacity 45° (R): 220 x 220mm





·^{\$}15,495



PART NO.	BLADE SPEED	MOTOR
MB411MS-3	2 Speed 38 / 78 mpm	2.0hp Three Phase (415V)



METAL CUTTING SAWS

MACC **SEMI-AUTOMATIC 550MM X 400MM BANDSAW**

- Semi-Auto Functions
- 2 way swivel head
- 0° to 60° Right, 0° to 45° Left
- Dual direction heavy-duty vice
- Weight: 820kg
- Recirculating coolant system
- Blade Size: 34mm x 1.1mm x 3410mm
- Rectangular Capacity 90°: 550 x 400mm
- Square Cut Capacity 90°: 400 x 400mm
- Square Cut Capacity 45° (R): 380 x 380mm





24,995

PART NO.	BLADE SPEED	ED MOTOR	
MB-420DI-3	Variable Speed 22 - 73 mpm	2hp Three Phase (415V)	

MACC 250MM SWIVEL HEAD COLDSAW

- Round Cut Capacity 90°: 70mm
- Round Cut Capacity 45°: 65mm
- Swivel head 45° left & right
- Double vice
- Blade Size: 250mm
- Blade Bore: 32mm
- Weight: 83kg
- Made in Italy





MACC 315MM SWIVEL HEAD **COLDSAW**

- Round Cut Capacity 90°: 90mm
- Round Cut Capac
- Swivel head 45°
- Double vice
- Electric coolant p
- Blade Size: 315m
- Blade Bore: 32m
- Weight: 165kg





city 45°: 80mm left & right	
pump nm im	
Includes blade	
**	·\$4695

PART NO.	BLADE SPEED	MOTOR	
MC-TRS315EDV-1	Single Speed / 40rpm	2hp / Single Phase (240V)	
MC-TRS315EDV-3	2 Speed Slow / 20 / 40rpm	3hp / Three Phase (415V)	

MACC SEMI-AUTOMATIC 620MM X 450MM **BANDSAW**

- Semi-Auto Functions
- 2 way swivel head
- 0° to 60° Right, 0° to 45° Left
- Dual direction heavy-duty vice
- Weight: 1250kg
- Recirculating coolant system
- Blade Size: 34mm x 1.1mm x 5270mm
- Rectangular Capacity 90°: 620 x 450mn
- Square Cut Capacity 90°: 450 x 450mm
- Square Cut Capacity 45° (R): 430 x 430mm





PART NO.	BLADE SPEED	MOTOR
MB-650DI-3	Variable Speed 23 - 95 mpm	2.95hp Three Phase (415V)

MACC 300MM SWIVEL HEAD COLDSAW

- Round Cut Capacity 90°: 90mm
- Round Cut Capacity 45°: 90mm
- Swivel head 45° left & right
- Blade Size: 300mm
- Blade Bore: 32mm
- Weight: 98kg



PART NO.

MC-TRS300-1

MC-TRS300-3



2 Speed 40 / 80rpm



3hp Three Phase (415V)

MACC 350MM SWIVEL HEAD **COLDSAW**

- Round Cut Capacity 90°: 110mm
- Round Cut Capacity 45°: 90mm
- Swivel head 45° left & right
- Electric coolant pump
- Blade Size: 350mm
- Blade Bore: 32mm







Includes blade



PART NO.	BLADE SPEED	MOTOR	
MC-NEW350E-3	2 Speed 20 / 40rpm	3.2hp Three Phase (415V)	

15TH SEPTEMBER TO 31ST DECEMBER



BELT DRIVE BENCH & PEDESTAL DRILLS

- Quality casting, construction & componentry
- Emergency stop
- N.V.R. safety switch

Each unit supplied with:

- Chuck safety guard
- Drill chuck & arbor
- Drill drift (on MT models)

ITM 13MM CAPACITY BENCH DRILL PRESS

- 13mm capacity
- 13mm B16 chuck
- 375W (1/2hp) 240V motor
- 5 speed
- 260mm swing
- 200 x 200mm table size
- 680mm height
- 23.3kg weight



\$369

ITM 16MM CAPACITY BENCH DRILL PRESS

- 16mm capacity
- 16mm B16 chuck
- #2 MT Spindle
- 375W (1/2hp) 240V motor
- 16 speed
- 325mm swing
- 290 x 290mm table size
- · 980mm height
- · 43kg weight



· \$549

PART NO.	MOTOR	WEIGHT
TD1013	375W	23.3kg

PART NO.	MOTOR	WEIGHT
TD1316	375W	43kg

BONUS

ITM 16MM CAPACITY PEDESTAL DRILL PRESS

- 16mm capacity
- 16mm B16 chuck
- #2 MT Spindle
- 550W (3/4hp) 240V motor
- 16 speed
- 325mm swing
- 290 x 290mm table size
- 1580mm height
- 50kg weight



PART NO.	MOTOR	WEIGHT
TD1316F	550W	50kg

ITM 20MM CAPACITY PEDESTAL DRILL PRESS

- 20mm capacity
- 20mm B22 chuck
- #3 MT Spindle
- 750W (1hp) 240V motor
- 12 speed
- 360mm swing
- 290 x 290mm table size
- 1600mm height
- 64kg weight



PART NO.	MOTOR	WEIGHT
TD1420F	750W	64kg

ITM 25MM CAPACITY PEDESTAL DRILL PRESS

- 25mm capacity
- 20mm B22 chuck
- #3 MT Spindle
- 1500W (2hp) 240V motor
- 12 speed
- 450mm swing
- 350 x 350mm table size
- 1710mm height
- 101kg weight



PART NO.	MOTOR	WEIGHT
TD1825F	1500W	101kg

ITM 32MM CAPACITY PEDESTAL DRILL PRESS

- 32mm capacity
- 20mm B22 chuck
- #4 MT Spindle
- 1500W (2hp) 240V motor
- 12 speed
- 510mm swing
- 420 x 480mm table size
- · 1710mm height
- · 114kg weight



PART NO.	MOTOR	WEIGHT
TD2032F	1500W	114kg



PORTABLE VENTILATORS

- Suitable for air/fume extraction or blowing fresh air
- Ideal ventilation for workshops and confined areas
- Large capacity motor creating a very high flow rate
- Specially designed axial propeller

- High static pressure
- Machine & 5 metre duct sold separately or as a set

ITM 200MM PORTABLE VENTILATOR SET

- · Ventilator Set Includes Ventilator & Ducting
- Flow Rate: 25m3/min
- Motor: 150w 240V
- Noise 20cm From Cover: 81dBA
- Weight: 9.0kg



PART NO.	DESCRIPTION	Price
TPV200SET	200mm Ventilator and Ducting Set	\$250.00
TPV200	200mm Ventilator	\$205.00
TPV200DUCT	200mm Ducting	\$68.00

ITM 400MM PORTABLE VENTILATOR SET

- Ventilator Set Includes Ventilator & Ducting
- Flow Rate: 128m³/min
- Motor: 1500W 240V 15A plug
- Noise 20cm From Cover: 103dBA
- Weight: 35.0kg



\$965

PART NO.	DESCRIPTION	Price
TPV400SET	400mm Ventilator and Ducting Set	\$965.00
TPV400	400mm Ventilator	\$835.00
TPV400DUCT	400mm Ducting	\$165.00

PART NO.	DESCRIPTION	Price
TPV400SET	400mm Ventilator and Ducting Set	\$965.00
TPV400	400mm Ventilator	\$835.00
TPV400DUCT	400mm Ducting	\$165.00

PORTABLE VENTILATOR SET

Ventilator Set Includes Ventilator & Ducting

ITM 600MM

- Blade Diameter: 600mm
- Flow Rate: 290m3/min Motor: 2200W 240V
- 15A plug
- Speed: 1450rpm
- Noise 20cm From Cover: 102dBA
- Weight: 69.0kg



PART NO.	DESCRIPTION	Price
TPV600SET	600mm Ventilator and Ducting Set	\$1610.00
TPV600	600mm Ventilator	\$1420.00
TPV600DUCT	600mm Ducting	\$245.00

ITM 300MM PORTABLE VENTILATOR SET

- Ventilator Set Includes Ventilator & Ducting
- Flow Rate: 60m3/min
- Motor: 550w 240V
- Noise 20cm From Cover:
- 90dBA · Weight: 13.0kg



PART NO.	DESCRIPTION	Price
TPV300SET	300mm Ventilator and Ducting Set	\$315.00
TPV300	300mm Ventilator	\$230.00
TPV300DUCT	300mm Ducting	\$92.00

ITM 500MM PORTABLE VENTILATOR SET

- Ventilator Set Includes Ventilator & Ducting
- Flow Rate: 138m3/min
- Motor: 1500w 240V
- 15A plug
- Noise 20cm From Cover: 97dBA
- Weight: 41.0kg



PART NO.	DESCRIPTION	Price
TPV500SET	500mm Ventilator and Ducting Set	\$1170.00
TPV500	500mm Ventilator	\$1030.00
TPV500DUCT	500mm Ducting	\$205.00

ITM INDUSTRIAL WORKSHOP FANS

- · Quality robust construction designed for everyday use in industrial workshops
- Zinc coated mesh
- Powder coated steel frame
- High output & quiet running
- 3 speed motor
- Oscillating function



PART NO.	DESCRIPTION	Price
TAITI NO.	DECOMM FIGH	11100
TWF30	750mm Diameter Wall Mount Fan	\$179.00
TPF30	750mm Diameter Pedestal Fan	\$209.00

15TH SEPTEMBER TO 31ST DECEMBER



HONDA POWERED PETROL PRESSURE WASHERS

- Powered by Australian approved Honda Engines
- Renowned Annovi Reverberi pumps
- Puncture proof solid treaded wheels
- Heavy-duty powder coated frame
- EPA & EMC certified

- Steel braided hoses
- Quick connect spray tips
- 2-Year trade warranty
- 3-Year Honda engine warranty

POWERED by







ITM 2500PSI, 5.5HP PETROL PRESSURE WASHER

- 5.5hp Genuine Honda GP160 engine. assembled to machine in Australia
- Max Pressure: 2500psi (172 Bar)
- Max Flow Rate: 8.7 L/min
- Displacement: 163cc
- Fuel Tank: 3.1Ltr
- Start Type: Recoil
- Pump type: AR Axial Pump
- Quick connect nozzles: 15°, 25°, 40°, Soap



PART NO.	ENGINE	HOSE LENGTH
TM542-2500	5.5hp GP160	7.6m

ITM 3200PSI, 6.5HP PETROL PRESSURE WASHER

- 6.5hp Genuine Honda GX200 engine, assembled to machine in Australia
- Max Pressure: 3200psi (220 Bar)
- Max Flow Rate: 9.5 L/min
- Displacement: 196cc
- Fuel Tank: 3.6Ltr
- Start Type: Recoil
- Pump type: AR Axial Pump
- Quick connect nozzles: 0°, 15°, 25°, 40°, Soap



PART NO.	ENGINE	HOSE LENGTH
TM542-3200	6.5hp GX200	10m

ITM 4200PSI. 13HP PETROL PRESSURE WASHER

- 13hp Genuine Honda GX390 engine, assembled to machine in Australia
- Max Pressure: 4200psi (290 Bar)
- Max Flow Rate: 15.1 L/min
- Displacement: 389cc
- Fuel Tank: 6.1Ltr
- Start Type: Recoil
- Pump type: AR Triplex Pump
- Quick connect nozzles: 0°, 15°, 25°, 40°, Soap



PART NO.	ENGINE	HOSE LENGTH
TM542-4200	13hp GX390	15m

ITM 4200PSI SURFACE **CLEANING KIT**

Package including 4200psi Honda Powered Pressure Washer, plus 21" Surface Cleaner

- · Dual stainless steel water jets
- 4 solid swivel castor wheels
- 13hp Honda GX390 engine 🖣 Max Pressure 4200psi
- AR Triplex Pump
- Quick connect nozzles: 0°, 15°, 25°, 40°, Soap

NORMALLY \$3499



ENGINE HOSE LENGTH PART NO. TM542-4200K1 13hp GX390

ITM POWERED PETROL PRESSURE WASHERS

- Heavy-duty powder coated frames with non-marking rubber bumper
- 1.6L on-board soap tanks
- 5 Quick connect spray tips
- · 2-year trade warranty



BONUS

ITM 3200PSI. 7HP PETROL PRESSURE WASHER Bonus Surface Cleaner

- · High quality 212cc industrial engine
- Engine Horse Power: 7hp
- Max Pressure: 3200psi (220 Bar)
- Max Flow Rate: 9.5 L/min Displacement: 212cc
- Fuel Tank: 3.3Ltr
- Start Type: Recoil
- Pump type: 3 Piston Axial Cam Pump
- Quick connect nozzles: 0°, 15°, 25°, 40°, Soap

PART NO.	ENGINE	HOSE LENGTH
TM540-3200	7hp / 212cc	7.6m

\$189,00

VALUE

ITM 3800PSI. 8HP **PETROL PRESURE** WASHER

- · High quality 274cc industrial engine
- Engine Horse Power: 8hp
- Max Pressure: 3800psi (262 Bar)
- Max Flow Rate: 13.2 L/min
- Displacement: 274cc
- Fuel Tank: 5Ltr
- Start Type: Recoil
- Pump type: 3 Piston Triplex pump with brass head
- Quick connect nozzles: 0°, 15°, 25°, 40°, Soap and turbo nozzle







SURFACE CLEANERS

ITM 380MM SURFACE CLEANER

- For use with 3/8" Quick-Connect petrol pressure washer lances
- Strong PP housing
- Tough bristle brush edge prevents water from splashing



· \$189

PART NO.	HEAD DIAMETER	MAX PRESSURE
TM541-015	380mm (15")	3,200psi (220Bar)

ITM 535MM SURFACE CLEANER WITH WHEELS

- High quality ABS casing
- · Dual stainless steel water jets
- Max pressure 4200PSI
- · 4 solid swivel castor wheels
- Bristle edge protection prevents water and debris from flicking up
- Ergonomic handle design
- For use with 3/8" Quick-Connect petrol pressure washer



PAKI NU.	HEAD DIAMETER	MAX PRESSURE
TM541-021	535mm (21")	4.200psi (290Bar)

INVERTER GENERATORS

- ITM Inverter Generators are equipped with an industrial grade engine with a sophisticated 3 way cooling system to lower the running temperature and extend engine life. A large volume muffler increases fuel efficiency and reduces noise and a permanent magnet inverter with E.S.C. (Engine Smart Control) intelligently controls rpm to further reduce noise and fuel consumption giving the ideal pure sine wave generator for the tradesman.
- Engine Smart Control (E.S.C.)
- Pure sine-wave power for sensitive electronic appliances & devices
- 3 in 1 Multi-function controlRobust construction
- Low oil sensor
- Meets E.P.A. pollution standards
- Parallel connection capable
 - 2-Year trade warranty



ITM 1800 WATT INVERTER GENERATOR

- 1,800 Max Watts
- 1,600 Rated Watts
- 52 59 dB Noise Level
- 1x 15A, 2x USB Outlet
- 7 Hours Running Time 50% Load
- · Recoil Starting System
- · Parallel connection cable included



PART NO.	SIZE	NET WEIGHT	
TM523-1800	50cm L x 28.5cm W x 46cm H	21kg	

ITM 3300 WATT INVERTER GENERATOR

- 3,300 Max Watts
- · 2,500 Rated Watts
- 52 59 dB Noise Level
- 2x 15A, 2x USB Outlet
- 4.5 Hours Running Time 50% Load
- · Recoil Starting System



PART NO.	SIZE	NET WEIGHT
TM523-3300	59cm L x 34cm W x 47cm H	27kg

ITM 4500 WATT INVERTER GENERATOR

- 4,500 Max Watts
- 3,500 Rated Watts
- 52 59 dB Noise Level
- · 2x 15A, 2x USB Outlet
- 8 Hours Running Time 50% Load
- Electric / Recoil Starting System



PART NO.	SIZE	NET WEIGHT
TM523-4500	58cm L x 44cm W x 51cm H	45kg

ITM 7000 WATT INVERTER GENERATOR

- 7,000 Max Watts
- 6,500 Rated Watts
- 52 59 dB Noise Level
- 2x 15A, 1x 30A, 2x USB Outlet
- 10 Hours Running Time 50% Load
- Electric / Recoil Starting System
- Bluetooth Control: Start/Stop from mobile phone via APP



PART NO.	SIZE	NET WEIGHT
TM523-7000	96cm L x 76cm W x 77cm H	130kg

15TH SEPTEMBER TO 31ST DECEMBER



CONSTRUCTION SERIES GENERATORS

- The Construction Series models have a simple push button electric start (battery included) with a convenient remote control which is perfect for the large property or worksite where the generator may not be close to the tool being powered.
- Powerful 4 stroke OHV engines
- Low oil sensor
- Digital multimeter display
- Large capacity fuel tanks
- 2-year trade warranty
- · A.V.R. (Automatic Voltage Regulator)
- T.H.D. (Total Harmonic Distortion) of <5%









ITM 4KVA CONSTRUCTION **SERIES GENERATOR**

- Engine HP: 6HP
- KVA: 2.8
- Max Watts: 2,300
- Rated Watts: 2,000
- Noise @ 7m Full Load: 75dB
- Outlets: 2 x 15A
- Fuel Tank: 15L
- Running Time 50% Load: 19 hours
- Starting System: Recoil
- Handle & Wheel Kit: No



PART NO.	SIZE	NET WEIGHT
TM520-3400	59.5cm L x 46.5cm W x 47cm H	54kg

ITM 6.8KVA CONSTRUCTION **SERIES GENERATOR**

- Engine HP: 13HP
- KVA: 6.8
- Max Watts: 5,500
- Rated Watts: 5,000
- Noise @ 7m Full Load: 78dB
- Outlets: 2 x IP66 15A
- Fuel Tank: 25L
- Running Time 50% Load: 13 hours
- Starting System: Electric w/ Remote
- Handle & Wheel Kit: Yes



PART NO.	SIZE	NET WEIGHT
TM520-5500	69.5cm L x 54.5cm W x 56cm H	83kg

ITM 8.1KVA CONSTRUCTION **SERIES GENERATOR**

- Engine HP: 15HP
- KVA: 8.1
- Max Watts: 6.500
- Rated Watts: 6.000
- Noise @ 7m Full Load: 79dB
- Outlets: 2 x IP66 15A
- Fuel Tank: 25L
- Running Time 50% Load: 12 hours
- Starting System: Electric w/ Remote
- Handle & Wheel Kit: Yes



PART NO.	SIZE	NET WEIGHT
TM520-6500	69.5cm L x 54.5cm W x 56.5cm H	88kg

ITM 10KVA CONSTRUCTION SERIES GENERATOR

- Engine HP: 17HP
- KVA: 10
- Max Watts: 8.000
- Rated Watts: 7.500
- Noise @ 7m Full Load: 80dB
- Outlets: 2 x IP66 15A
- Fuel Tank: 25L
- Running Time 50% Load: 10 hours
- Starting System: Electric w/ Remote
- Handle & Wheel Kit: Yes



PART NO.	SIZE	NET WEIGHT
TM520-8000	69.5cm L x 54.5cm W x 56.5cm H	95kg

PETROL GENERATORS

- High-quality Honda powered engines
- All models come complete with, IP66 rated power outlets and R.C.D. (Residual Current Device), the Construction Series Generators are perfect for the professional tradesman needing a tough yet reliable
- source of power
- Powerful 4 stroke O.H.V. engines
- Low oil sensor
- 2-year trade warranty
- A.V.R. (Automatic Voltage Regulator)









ITM 3.75KVA PETROL GENERATOR

- 3000 Max Watts
- 2800 Rated Watts
- 1 x IP66 15A Outlet GX200 Engine Model
- 3.6L Fuel Tank
- 4.5 Hours Running Time

PART NO. TM522-3000

Handle & Wheel Kit Included



	1299
ENGINE	NET WEIGHT
6.5hp GX200	47kg

ITM 7.5KVA **PETROL GENERATOR**

- 6000 Max Watts
- 5500 Rated Watts
- 2 x IP66 15A Outlet
- Digital multimeter display
- Heavy-duty wheel & handle kit GX390 Engine Model
- 25L Large Capacity Fuel Tank

13 Hours Running Time		2499
PART NO.	ENGINE	NET WEIGHT
TM522-6000	13hp GX390	80kg



INDUSTRIAL SERIES AIR COMPRESSORS

- Durable copper wound motors
- Full brass non-return valve
- Soft start valve
- Condor pressure switches
- Certified safety valves
- 145psi (10 bar) maximum pressure
- AS1210 Approved tanks
- Thermal overload protection
- · Includes filter regulator with one-touch "Nitto style" couplers
- 200mm Solid rubber wheels
- 3-year pump warranty



ITM 2.5HP, DIRECT DRIVE AIR COMPRESSOR

- Ideal builder's compressor
- Single cast-iron cylinder pump with aluminium head
- 145psi (10bar) Max. Pressure



PART NO.	TANK SIZE	MOTOR TYPE	FAD
TM350-25050	50L	240V 10Amp	175 L/Min

ITM 2.5HP. BELT DRIVE AIR COMPRESSOR

- V-twin cast-iron cylinder pump with aluminium heads
- Large capacity tank
- 145psi (10bar) Max. Pressure



PART NO.	TANK SIZE	MOTOR TYPE	FAD
TM351-25060	60L	240V 10Amp	257 L/Min

ITM 3HP, **DIRECT DRIVE AIR COMPRESSOR**

- Ideal for commercial applications
- Cast-iron single cylinder pump with aluminium head
- 145psi (10bar) Max. Pressure



PART NO.	TANK SIZE	MOTOR TYPE	FAD
TM351-30050	50L	240V 15Amp	318 L/Min

ІТМ ЗНР, **DIRECT DRIVE** AIR COMPRESSOR

- Ideal for commerical applications
- Cast-iron triple cylinder pump with aluminium heads
- Large capacity tank

145psi (10bar) Max. Pressure



PART NO.	TANK SIZE	MOTOR TYPE	FAD
TM351-30090	90L	240V 15Amp	318 L/Min

ITM 2.2HP BELT DRIVE AIR COMPRESSOR

- Ideal builder's compressor
- V-twin cast-iron cylinder pump with aluminium heads
- Slimline air filters
- 145psi (10bar) Max. Pressure



PART NO.	TANK SIZE	MOTOR TYPE	FAD
TM351-22050	50L	240V 10Amp	185 L/Min

ITM 2.5HP. BELT DRIVE AIR COMPRESSOR

- Ideal builder's compressor
- Single cast-iron cylinder pump with aluminium head
- Large capacity tank
- 145psi (10bar) Max. Pressure



PART NO.	TANK SIZE	MOTOR TYPE	FAD
TM351-25090	90L	240V 10Amp	257 L/Min

ITM 3HP, **DIRECT DRIVE** AIR COMPRESSOR

- Ideal for commerical applications
- Cast-iron triple cylinder pump with aluminium heads
- Large capacity tank
- 145psi (10bar) Max. Pressure



PART NO.	TANK SIZE	MOTOR TYPE	FAD
TM351-30060	60L	240V 15Amp	328 L/Min

TANK SIZ

601

ITM 5.5HP, PETROL DRIVE AIR COMPRESSOR

- Powered by a 5.5hp Honda GX160 4 stroke OHV petrol engine
- Cast-iron single cylinder pump with aluminium head
- Automatic idle control

PART NO.

TM352-55060

145psi (10bar) Max. Pressure



HONDA		EEJJ
E	ENGINE TYPE	FAD
	5.5hp Petrol Honda	355 L/Min

15TH SEPTEMBER TO 31ST DECEMBER



STATIONARY COMPRESSORS

- · Cast-iron cylinder with aluminium heads
- · Powerful and efficient induction motors
- Soft start valve for electric motor protection
- · Thermal overload protection with manual reset
- Full brass non-return valve
- · Certified safety valve
- Reliable Condor pressure switch
- Includes twin outlet one-touch "Nitto style" connectors

ITM 5.5HP STATIONARY BELT DRIVE AIR COMPRESSOR

- Ideal for commercial workshops
- Twin cast iron cylinder pump with aluminium head
- · Soft start
- Large 200L tank
- FAD 507 I/min
- 145psi (10bar) Max Pressure



·\$2699

PART NO.	TANK SIZE	MOTOR TYPE	FAD
TM353-55200	200L	5.5hp 415V	507 L/Min

ITM 7.5HP STATIONARY BELT DRIVE AIR COMPRESSOR

- Ideal for commercial workshops
- Triple cast iron cylinder pump with aluminium head
- Soft start
- · Large 270L tank
- FAD 704 I/min
- 145psi (10bar) Max Pressure



·\$3599

PART NO.	TANK SIZE	MOTOR TYPE	FAD
TM353-75270	270L	7.5hp 415V	704 L/Min

ITM 10HP STATIONARY BELT DRIVE AIR COMPRESSOR

- Ideal for commercial workshops
- Triple cast iron cylinder pump with aluminium head
- Soft start
- Large 270L tank
- FAD 1143 I/min
- 145psi (10bar) Max Pressure



PART NO.	TANK SIZE	MOTOR TYPE	FAD
TM353-10270	270L	10hp 415V	1143 L/Min

ROTARY SCREW COMPRESSORS

- · Complete ready to go package with screw, tank, dryer and pre/post filters included
- · Fully sealed cabinet with soundproofing and noise-reducing partitions to minimise noise.
- Extra large surface cooler allows unit to operate at ambient temperatures up to 46° C.
- Premium filtration with ultra low oil carry over meaning less contamination resulting in cleaner air.
- · New generation Air End design together with precision manufacturing
- · Intelligent control system with self-service timing management.
- All the main components are easily accessible, ensuring fast and simple maintenance.
- Warranty: 2 Years on pump and 1 year on all other components.
- Nationwide service and warranty supported by Air Technology Group and ITM service network.

ITM 10HP ROTARY SCREW COMPRESSOR

- Tank Capacity: 270 L
- Max Pressure: 147 psi (10 bar)
- Free Air Delivery: 1080 L/min (38cfm)
- Noise: 66 dBA
- Compressor Dimensions: 1540 x 750 x 1440mm
- · Weight: 358kg



PART NO.	TANK SIZE	MOTOR	FAD
TM356-10270	270L	7.5kW 415V	1080 L/Min

ITM 15HP ROTARY SCREW COMPRESSOR

- Tank Capacity: 500 L
- Max Pressure: 147 psi (10 bar)
- Free Air Delivery: 1620 L/min (57cfm)
- Noise: 72 dBA
- Compressor Dimensions: 1880 x 650 x 1580mm
- Weight: 465kg



PART NO.	TANK SIZE	MOTOR	FAD
TM356-15500	500L	11kW 415V	1620 L/Min

ITM 20HP ROTARY SCREW COMPRESSOR

- Tank Capacity: 500 L
- Max Pressure: 147 psi (10 bar)
- Free Air Delivery: 1980 L/min (70cfm)
- Noise: 73 dBA
- Compressor Dimensions: 1880 x 650 x 1580mm
- Weight: 465kg



PART NO.	TANK SIZE	MOTOR	FAD
TM356-20500	500L	15kW 415V	1980 L/Min



ALUMINIUM TWIN TANK AIR COMPRESSORS

- Perfect for nailing applications
- Powerful 4 pole induction motors
- Oil free pumps for virtually maintenance free operation
- Very quiet, ideal for indoor use
- Light weight aircraft aluminium alloy tanks

- Compact and portable design
- Max pressure: 135 psi (9.3 bar)
- One-touch "Nitto style" couplers
- 3-year complete warranty

BONUS

Bonus 30m

VALUE

Air Hose \$99.00

X-LITE 1HP DIRECT DRIVE **AIR COMPRESSOR**

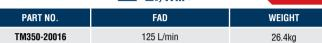
- Tank size: 101
- Will run 1x framing or 2x finishing nailers continuously
- Ultra compact design fits in utes with hard cover
- 135psi (9.3bar) Max. Pressure
- 60dB Noise



By ITM®	· \$499
FAD	WEIGHT

X-LITE 2HP DIRECT **DRIVE AIR** COMPRESSOR

- Tank size: 16L
- Will run 2x framing or 3x finishing nailers continuously
- Ultra compact design fits in utes with hard cover
- 135psi (9.3bar) Max. Pressure
- 67dB Noise



PART NO.	FAD	WEIGHT	PART NO.	FAD	WEIGHT
TM350-10010	62 L/min	19kg	TM350-20016	125 L/min	26.4kg

REFRIGERANT DRYERS

- ITM refrigerant dryers guarantee dry and quality compressed air which prolongs the lifetime of your equipment and ensures a superior production quality. Water vapour is eliminated, avoiding corrosion in your compressed air network and tools.
- This lowers your maintenance costs and improves your overall production process for complete peace of mind. Nationwide service and warranty supported by Air Technology Group and ITM service network.

ITM 35 CFM REFRIGERANT **DRYER**

- 13 Bar Max. Working Pressure
- 35 CFM Capacity
- 990 L/min Capacity
- 66 dBA Noise
- 3/4 G Connection



PART NO.	DIMENSIONS	WEIGHT
TM357-035	352 x 430 x 445mm	30kg

0° to 90°

ITM 74 CFM REFRIGERANT DRYER

- 13 Bar Max. Working Pressure
- 74 CFM Capacity
- 3095 L/min Capacity
- 72 dBA Noise
- 3/4 G Connection



PART NO.	DIMENSIONS	WEIGHT
TM357-074	550 x 370 x 704mm	34kg

PIPE BENDERS

ITM 1" **HYDRAULIC PIPE BENDER**

Fast and easy setup on the jobsite

Flip over top frame to easily remove bent pipe

Supplied in metal carry case

PART NO.

TM811-03025

3/8", 1/2", 3/4", 1" Cast Steel Formers

150mm Stroke



HYDRAULIC PIPE BENDER Cold bending, no pre-warming of

- pipe required

ITM 2"



PART NO.	BENDING ANGLE	FORCE CAPACITY
TM811-13050	0° to 90°	13,000kg

6,000kg

15TH SEPTEMBER TO 31ST DECEMBER



Multitool

BENCH GRINDERS

ITM 150MM BENCH GRINDER WITH MULTITOOL BELT ATTACHMENT



- Powerful 370W induction motor.
- 25mm width grinding wheels
- Cast iron body and base
- Capacitor Start-Run motor
- Large eyes shield

Package includes:

- TM400-150, 150mm Bench Grinder
- P0362 Multitool with 915 x 50mm belt



· \$439

Multitool

PART NO.	BELT SIZE	GRINDING WHEEL SIZE	MOTOR
P0362-150	915 x 50mm (36" x 2")	150mm (6")	370W

MULTITOOL 200MM 750 WATT BENCH GRINDER WITH MULTITOOL BELT

ATTACHMENT

- Powerful 750W (1hp) motor
- Cast iron body and base
- Capacitor start / run motor
- NVR safety switch
- Large eye shields safety
- Heavy-duty tool rests

Package includes:

- PO200HD, 200mm Heavy-Duty Bench Grinder
- P0362 Multitool with 915 x 50mm belt





• NOW \$10

Multitool

PART NO.	BELT SIZE	GRINDING WHEEL SIZE	MOTOR
P0362-200HD	915 x 50mm (36" x 2")	200mm (8")	750W

BONUS

ITM 200MM BENCH GRINDER WITH MULTITOOL **BELT ATTACHMENT**

- Powerful 600W Induction Motor
- 25mm width grinding wheels
- Cast iron body and base
- Capacitor Start-Run motor
- Large eyes shield

Package includes:

- TM400-200, 200mm Bench Grinder
- P0362 Multitool with 915 x 50mm belt







PART NO.	BELT SIZE	GRINDING WHEEL SIZE	MOTOR
P0362-200	915 x 50mm (36" x 2")	200mm (8")	600W

ITM 250MM BENCH GRINDER WITH MULTITOOL BELT ATTACHMENT



- Powerful 900W induction motor Capacitor start
- 178mm disc
- 25mm wide grinding wheel
- Durable cast iron body
- · Heavy-duty tool rest

Package includes:

- TM400-250, 250mm Bench Grinder
- P0482 Multitool with 1220 x 50mm belt



PART NO.	BELT SIZE	GRINDING WHEEL SIZE	MOTOR
P0482-250	1220 x 50mm (48" x 2")	250mm (10")	900W

ITM 250MM BENCH GRINDER WITH MULTITOOL BELT ATTACHMENT

- Powerful 900W induction motor
- Capacitor start
- 178mm disc
- 25mm wide grinding wheel
- Durable cast iron body
- Heavy-duty tool rest

Package includes:

- TM400-250, 250mm Bench Grinder
- PO484 Multitool with 1220 x 100mm belt



·\$1270

Multitool

PART NO.	BELT SIZE	GRINDING WHEEL SIZE	MOTOR
P0484-250	1220 x 100mm (48" x 4")	250mm (10")	900W

ITM 250MM BENCH GRINDER

- Powerful 900W induction motor
- 25mm width grinding wheels with 36 & 60 grit
- Cast iron body and base
- Vibration absorbing pads on base
- Capacitor Start-Run motor
- Fully adjustable tool rests
- Large eye shields for increased user safety
- Wheel Size: 250mm x 25mm
- Spindle Thread: M16 x 2mm



\$499

PART NO.	MOTOR	SPEED	WEIGHT
TM400-250	900 Watt, 240V, 50Hz	2980RPM	32kg



BENCH GRINDERS

ITM 150MM BENCH GRINDER

- 25mm width grinding wheels with 36 & 60 grit
- · Cast iron body and base
- · Vibration absorbing pads on base
- · Capacitor Start-Run motor
- · Fully adjustable tool rests
- Large eye shields for increased user safety
- Wheel Size: 150mm x 25mm
- Spindle Thread: M12 x 1.75mm



ITM 200MM BENCH GRINDER

- · Powerful 600W motor
- 25mm width grinding wheels with 36 and 60 grit
- · Cast iron body and base
- Vibration absorbing pads on base
- · Capacitor Start-Run motor
- Heavy Duty tool rests
- Large eyes shields for increased user safety
- Wheel Size: 200mm x 25mm
- Spindle Thread: M16 x 2mm



· \$219

PART NO.	MOTOR	SPEED	WEIGHT
TM400-150	370 Watt	2980RPM	11.1kg

· \$299

PART NO.	MOTOR	SPEED	WEIGHT
TM400-200	600 Watt	2980RPM	16.7kg

MULTITOOL 200MM HEAVY-DUTY BENCH GRINDER

- Powerful 750W (1hp) induction motor
- Cast iron body and base
- Capacitor start / run motor
- NVR safety switch
- Large eye shields for added user safety
- · Heavy duty tool rests
- Wheel size: 200 x 25mm
- Spindle Thread: 5/8" UNC



\$349





- · Safety lock On/Off switch
- Cast iron body and base
- Vibration absorbing pads on base
- Capacitor Start-Stop motor
- Includes 200mm x 14mm stitched polishing mops.
- Wheel Size: 200mm x 14mm
- Spindle Thread: M16 x 2mm



· \$329

PART NO.	MOTOR	SPEED	WEIGHT
TM402-200	550 Watt	2980rpm	11.5kg



PART NO.	MOTOR	SPEED	WEIGHT
P0200HD	750 Watt	2950rpm	18.1kg

ITM BENCH GRINDER PEDESTAL STAND

Bench Grinder Stand For Use With 6", 8", 10" Bench Grinders And Buffing Machines.



PART NO.	HEIGHT	WEIGHT
TM403-010	760mm	11.5kg

ITM PREMIUM BENCH GRINDER PEDESTAL STAND WITH EMERGENCY STOP SWITCH

- For use with 6", 8" and 10"bench grinders and buffing machines
- · Holes for storing spare wheels
- With Inline Emergency Stop Safety Switch



PART NO.	HEIGHT	WEIGHT
TM403-014	840mm	14kg



Multitool

BENCH GRINDERS

TOP SELLER

MULTITOOL 915 X 50MM BELT & DISC GRINDING **ATTACHMENT**


- Suits most popular 6" or 8" bench grinders with a screw mounted wheel guard and a minimum of 1/3hp
- Suits grinder shafts sizes of 5/8" and 1/2"
- Fitting kit supplied
- 178mm (7") Disc Size



Multitool MULTITOOL 915 X 100MM BELT & DISC GRINDING **ATTACHMENT**

 Suits most popular 8" bench grinders with a screw mounted wheel guard and a minimum of 1/2hp, though 3/4hp is recommended

- Suits grinder shafts sizes of 5/8" and 1/2"
- Fitting kit supplied
- 178mm (7") Disc Size



\$515

Multitool

PART NO.	BELT SIZE	DISC SIZE
P0364	915 x 100mm (36" x 4")	178mm (7")


\$259

PART NO.	BELT SIZE	DISC SIZE
P0362	915 x 50mm (36" x 2")	178mm (7")

MULTITOOL 1220 X 50MM BELT & DISC GRINDING **ATTACHMENT**

Suits most popular 8" and 10" bench grinders with a screw mounted wheel guard and a minimum of 1/2hp, though 3/4hp is recommended

- Suits grinder shafts sizes of 5/8" and 1/2"
- Fitting kit supplied
- 1" Arbor version available
- 178mm (7") Disc Size



· \$579

Multitool

PART NO.	BELT SIZE	DISC SIZE
P0482	1220 x 50mm (48" x 2")	178mm (7")

Multitool



Suits most popular 8" and 10" bench grinders with a screw mounted wheel guard and a minimum of 1hp

Suits grinder shafts sizes of 5/8" and 1/2"

Fitting kit supplied

1" Arbor version available

MULTITOOL

• 178mm (7") Disc Size



PART NO. **BELT SIZE DISC SIZE** P0484 1220 x 100mm (48" x 4") 178mm (7")

MULTITOOL 1220 X 100MM GRINDER ATTACHMENT

- 200mm contact wheel
- Suits most 200mm & 250mm bench grinders
- Ideal for sharpening, sanding, polishing & more
- 178mm sanding disc



PART NO.	BELT SIZE	DISC SIZE
P08CW	1220 x 50mm (48" x 2")	178mm (7")

MULTITOOL MITRE TABLE ATTACHMENT

For use with all Multitool models

Suitable for grinding ends square and adjust lengths and angles

Table can be tilted up 5°, down 50°



Multitool

PART NO.	TABLE SIZE
POMTA	110 x 204mm



VICES

ITM WORKSHOP BENCH VICES

- · Hardened steel jaws
- Close grained cast iron body
- Integrated anvil for shaping and beating



· \$109

PART NO.	JAW WIDTH	JAW Opening	THROAT Depth	WEIGHT	PRICE
TM098-100	100mm	100mm	57mm	7kg	\$109.00
TM098-125	125mm	125mm	72mm	10kg	\$159.00
TM098-150	150mm	150mm	79mm	14kg	\$199.00
TM098-200	200mm	200mm	79mm	22kg	\$279.00

ITM STRAIGHT JAW FABRICATED STEEL BENCH VICE

- Extra heavy-duty
- Precision machined knurled jaws with V-Groove
- Precise sliding jaw
- · Large diameter screw



PART NO.	JAW WIDTH	JAW Opening	THROAT Depth	WEIGHT	PRICE
TM102-100	100mm	115mm	75mm	10.5kg	\$189.00
TM102-125	125mm	135mm	95mm	18.6kg	\$319.00
TM102-150	150mm	170mm	105mm	22.6kg	\$359.00
TM102-200	200mm	265mm	135mm	37kg	\$659.00

ITM MULTI-PURPOSE BENCH VICE

- Hardened & tempered jaws
- 360° Rotation with safety locking nuts
- 360° Swivel base
- Hardened anvil
- 25mm To 65mm Pipe Holding Capacity



• \$215

PART NO.	JAW WIDTH	JAW Opening	PIPE HOLDING Capacity	WEIGHT
TM101-125	125mm	135mm	25 - 65mm	23kg

ITM MECHANICS BENCH VICES

- Rugged all cast iron construction.
- Integrated anvil for shaping and beating.
- Extra heavy-duty sliding jaw and large diameter screw.
- 50 ± 5 HRC hardened carbon steel jaws



PART NO.	JAW WIDTH	JAW Opening	THROAT Depth	WEIGHT	PRICE
TM100-075	75mm	75mm	50mm	7.5kg	\$100.00
TM100-100	100mm	115mm	55mm	10kg	\$150.00
TM100-125	125mm	140mm	70mm	15.5kg	\$215.00
TM100-150	150mm	175mm	80mm	18kg	\$255.00
TM100-200	200mm	200mm	100mm	31kg	\$380.00



· \$189

FROM

PART NO.	JAW WIDTH	JAW Opening	THROAT Depth	WEIGHT	RRP
TM104-100	100mm	120mm	70mm	11.2kg	\$189.00
TM104-125	125mm	140mm	95mm	20.3kg	\$359.00
TM104-150	150mm	170mm	105mm	25kg	\$379.00
TM104-200	200mm	265mm	135mm	60kg	\$919.00

ITM MAGNETIC VICE JAWS - ALUMINIUM PRISM FACE

- Easy to use
- Simply place over existing jaws
- Protects workpiece from scoring or marking
 2 Magnetic tabs holds jaws in place
 Supplied as a pair

 FROM

PART NO.	TO SUIT	PRICE
TM121-100	100mm (4") Bench Vices	\$22.00
TM121-125	125mm (5") Bench Vices	\$25.00
TM121-150	150mm (6") Bench Vices	\$30.00

\$22

15TH SEPTEMBER TO 31ST DECEMBER



VICES

ITM STANDARD WOODWORKING VICES

- · Under bench mount
- Close-grained cast iron body and jaws
- Solid steel guide bars and lead screw



PART NO.	JAW WIDTH	JAW Opening	THROAT Depth	WEIGHT	PRICE
TM117-180	175mm	140mm	68mm	3.1kg	\$89.00
TM117-230	230mm	240mm	75mm	6.4kg	\$139.00

ITM CHAIN PIPE VICE

- · Hardened steel jaws
- Close-grained cast-iron body
- Offers excellent grip for irregular shapes due to flexibility of the chain
- Can be rapidly tightened to provide a very strong grip on the pipe
- Spindle thread: M16 x 2.00



PART NO.	JAW WIDTH	CHAIN LENGTH	WEIGHT	PRICE
TM115-100	30 - 100mm	405mm	3.94kg	\$119.00
TM115-160	40 - 160mm	360mm	9.4kg	\$249.00
TM115-230	40 - 230mm	850mm	13.3kg	\$359.00

ITM DRILL PRESS VICES

- Cast Iron Body.
- Machined Steel Jaws.
- Great For Machine Shops, Fabrication Workshops & Tool Rooms



PART NO.	JAW WIDTH	JAW HEIGHT	CAPACITY	WEIGHT	PRICE
VDP078	78mm	19mm	78mm	2.2kg	\$33.00
VDP102	102mm	21mm	105mm	3.2kg	\$52.00
VDP150	150mm	28mm	150mm	7.2kg	\$98.00

ITM WOODWORKING VICES WITH QUICK ACTION

- · Quick action release
- Under bench mount
- Close-grained cast iron body and jaws
- Solid steel guide bars and lead screw
- · Height adjustable vice dog



PART NO.	JAW WIDTH	JAW Opening	THROAT Depth	WEIGHT	PRICE
TM119-180	175mm	210mm	78mm	7.9kg	\$189.00
TM119-230	230mm	320mm	102mm	15.3kg	\$269.00

ITM HINGED PIPE VICES

- · Hardened steel jaws
- · Close-grained cast-iron body
- Perfect for repetitive clamping tasks
- Hinged section allows quick access to material
- Spindle thread: 3/4" BSW



FROM \$89

PART NO.	JAW WIDTH	WEIGHT	PRICE
TM114-068	8 - 68mm	3.9kg	\$89.00
TM114-078	8 - 78mm	5.2kg	\$129.00
TM114-120	13 - 120mm	11.4kg	\$259.00

ITM CROSS VICES

Cast Iron Body.

Machined Steel Jaws.

 Great For Machine Shops, Fabrication Workshops & Tool Rooms



PART NO.	JAW WIDTH	JAW Opening	JAW HEIGHT	X-MOVEMENT	Y-MOVEMENT	PRICE
TM130-100	110mm	100mm	100mm	85mm	110mm	\$119.00
TM130-150	160mm	150mm	150mm	160mm	155mm	\$239.00

TORQUE WRENCHES

M7 STANDARD TORQUE WRENCHES

- · Nm engraved marking scales on the front, Ft-lb or in-lb on the back
- Non-slip knurled handle design
- Premium quality Made in Taiwan
- Supplied in blow mold plastic case with certificate of calibration

	г	nι	JIV
Sc	1		

PART NO.	DRIVE	TORQUE RANGE	PRICE
M7-TE205025N	1/4"	5~25Nm (44.3~221.3in-lb)	\$90
M7-TE225250N	1/4"	2.8~28.2Nm (2~20 ft-lb)	\$90
M7-TE305025N	3/8"	5~25Nm (44.3~221.3in-lb)	\$90
M7-TE320110N	3/8"	20~110Nm (14.8~81.1ft-lb)	\$90
M7-TE428210N	1/2"	28~210Nm (20.7~154.9ft-lb)	\$94
M7-TE450350N	1/2"	50~350Nm (36.9~258.1ft-lb)	\$165
M7-TE820100N	1"	200~1000Nm (166~719ft-lb)	\$1,130
M7-TE830150N	1"	300~1500Nm (258~1070ft-lb)	\$2,099
M7-TE850250N	1"	500~2500Nm (443~1771ft-lb)	\$3,890



- Window scale screen with both Nm and ft-lb indicated
- Very precise adjustment of the torque setting can be achieved, with the turn handle clicking with each 1Nm adjustment
- Turn lever to unlock and lock the torque setting
- · Premium quality Made in Taiwan
- Supplied in blow mold plastic case with certificate of calibration

	FROM
\$1	80

PART NO.	DRIVE	TORQUE RANGE	PRICE
M7-TW210222	1/4"	2~25Nm (1.5~18ft-lb)	\$180
M7-TW310552	3/8"	5~50Nm (3.5~37ft-lb)	\$205
M7-TW311102	3/8"	10~100Nm (8~75ft-lb)	\$220
M7-TW412202 1/2"		20~200Nm (10~150ft-lb)	\$245
M7-TW416302 1/2"		60~300Nm (45~200ft-lb)	\$260
M7-TW611602	3/4"	100~600Nm (75~440ft-lb)	\$855
M7-TW612102	3/4"	200~1000Nm (150~740ft-lb)	\$1,040

M7 DIGITAL TORQUE ADAPTORS

- Converts any standard Square Drive ratchet into an accurate digital torque wrench
- Flashing LED and audible notification when desired torque setting has been achieved
- Simple multifunction operation with Peak and Trace modes and angle set
- $\bullet \;\;$ Shows units in: lb-in, lb-ft, Nm and kg.cm
- Can store 30 memory default values
- Auto power saving mode after
 2 mins to save battery
- Accuracy: C.W. ± 1.5%, C.C.W. ± 2.5%
- Size: 75x42x39mm



\$145

PART NO. DRIVE		TORQUE RANGE	PRICE
M7-GTW930	3/8"	6.8 - 135Nm (5.0 - 99.5 ft-lb)	\$145
M7-GTW940	1/2"	10 - 200Nm (7.4 - 147.5 ft-lb)	\$145
M7-GTW941	1/2"	17 - 340Nm (12.5 - 250.7 ft-lb)	\$175

M7 PROFESSIONAL TORQUE WRENCHES - REVERSIBLE

- · Nm engraved marking scales on the front, Ft-Ib on the back
- Reversible works in both clockwise and anti-clockwise direction
- Very precise adjustment of the torque setting can be achieved, with the turn handle clicking and locking with each 1Nm adjustment
- Pull back collar locking mechanism
- Premium quality Made in Taiwan
- Supplied in blow mold plastic case with certificate of calibration

		FROM
•	\$1	05

UI GAIIDIALIUII				
PART NO.	DRIVE	TORQUE RANGE	PRICE	
M7-TB205025N	025N 1/4" 5~25Nm (3.69~18.4ft-lb)		\$105	
M7-TB305025N	3/8"	5~25Nm (3.69~18.4ft-lb)	\$105	
M7-TB320110N	3/8"	20~110Nm (14.8~81.1ft-lb)	\$130	
M7-TB420210N	1/2"	20~210Nm (14.8~155ft-lb)	\$155	
M7-TB450350N	1/2"	50~350Nm (36.9~258.1ft-lb)	\$205	
M7-TB610060N	3/4"	100~600Nm (75~440ft-lb)	\$875	
M7-TB615080N	3/4"	150~800Nm (110~590ft-lb)	\$1,020	
M7-TB620100N	3/4"	200~1000Nm (150~740ft-lb)	\$1,130	

M7 MINI DIGITAL TORQUE WRENCHES

- L.C.D. display
- Buzzer vibration and flash alarm
- · Quick release head
- Reversible ratchet
- Non slip handle
- Accuracy: C.W. ± 3%, C.C.W. ± 4%

· \$485

PART NO.	O. DRIVE TORQUE RANGE		PRICE
M7-GMS203006	1/4"	0.3 - 6Nm (0.221 - 4.424 ft-lb)	\$485
M7-GMS207015	1/4"	0.75 - 15Nm (0.554 - 11.07 ft-lb)	\$485
M7-GMS212025	1/4"	0.125 - 25Nm (0.923 - 18.45 ft-lb)	\$485

M7 DIGITAL TORQUE WRENCHES

- · L.C.D. display
- Buzzer vibration and flash alarm
- Quick release head
- Reversible ratchet
- Non slip handle
- Operating Temperature: -10°C~ 60°C
- Humidity: Up to 90% non-condensing
 Battery Life (continuous operation): 110 hrs

· \$425

FROM





15TH SEPTEMBER TO 31ST DECEMBER



DRILL BIT SHARPENERS

The Drill Doctor Drill Bit Sharpener can modify drill bits for special applications. Adjusting the sharpening angle enables drill bits to be custom sharpened to suit different materials and applications. Decreasing the relief angle is ideal for harder materials & masonry drills etc. Increasing the Relief Angle will provide a more aggressive cut. The Split Point Function is for restoring or creating self-centring split point drill bits.

The Drill Doctor:

The Drill Bit Sharpener

DRILL DOCTOR XP DRILL BIT SHARPENER

- Creates & sharpens split point bits
- Adjustable relief angle
- 240V motor
- 3-year warranty





PART NO.	DRILL BIT CAPACITY	SHARPENING ANGLE	
DDXP	2.5mm to 13mm	118°	

DRILL DOCTOR 750X DRILL BIT

SHARPENER

- Top of the line tradesman model
- 2.5mm to 19mm drill bit capacity
- Creates & sharpens split point bits
- 240V motor 3-year warranty





PART NO.	DRILL BIT CAPACITY	SHARPENING ANGLE	
DD750X	2.5mm to 19mm	115° to 140°	

PREMIUM LOCKING PLIERS

- Extra heavy duty, Industrial quality
- Chrome Vanadium Jaws and Chrome Molybdenum Handles for maximum strength and durability
- Rust resistant nickel plated finish
- Wide-opening jaws provide greater versatility in clamping a variety of shapes
- Turn screw to adjust pressure and to fit work piece

EHOMA 250MM

LOCKING PLIER Hardened teeth are designed to

CURVE JAW

grip from any angle. Includes wire cutter. Jaw capacity 53mm

- Classic trigger release designed to provide maximum locking force
- Made in Taiwan

EHOMA 275MM SWIVEL PAD C CLAMP

EHOMA 200MM

LOCKING PLIER

SHEET METAL

Excellent for bending, forming

Also ideal for upholstery work

and crimping sheet metal

200mm (8")

Jaw capacity 39mm

- 275mm (11")
- Jaw capacity 88mm





Ehoma

PART NO.	SIZE	JAW CAPACITY
TM604-102	275mm	88mm

EHOMA 225MM WELDING CLAMP LOCKING PLIER



enoma

JAW CAPACITY

53mm

Fhoma

· For use in welding applications or for holding awkward shapes in place

PART NO.

- U-shaped jaws provide enhanced visibility and more working space
- 225mm (9")
- Jaw capacity 45mm



		•
•	\$29	

PART NO.	SIZE	JAW CAPACITY
TM604-500	200mm	39mm



SIZE



FORGED STEEL WELDING CLAMPS

EHOMA CAST ALLOY BAR CLAMP

- Removable soft pads
- · Spring loaded pressure jaw
- Cast alloy construction
- Release mechanism for quick action
- Head can be placed on opposite end to create a spreader



PART NO.	SPAN X DEPTH	SPREADING Capacity	CLAMPING Force	PRICE
EC-TC6	150 x 95mm	170 - 355mm	350kg	\$69.00
EC-TC12	300 x 95mm	170 - 515mm	350kg	\$72.00
EC-TC18	450 x 95mm	170 - 665mm	350kg	\$75.00
EC-TC24	600 x 95mm	170 - 815mm	350kg	\$82.00
EC-TC36	900 x 95mm	170 - 1115mm	350kg	\$89.00

EHOMA FORGED STEEL F CLAMPS

- Premium quality forged steel clamps
- Tempered & hot forged steel
- Nickel & chrome plating



PART NO.	SPAN X DEPTH	RAIL SIZE	FORCE	PRICE
EC-G16CS	160 x 80mm	16 x 7.5mm	300kg	\$45.00
EC-G20CS	200 x 100mm	19.5 x 9.5mm	450kg	\$59.00
EC-G25CS	250 x 120mm	22 x 10.5mm	550kg	\$72.00
EC-G30CS	300 x 140mm	25 x 12mm	670kg	\$89.00
EC-G40CS	400 x 175mm	27 x 13mm	1000kg	\$119.00
EC-G60CS	600 x 175mm	27 x 13mm	1000kg	\$135.00
EC-G80CS	800 x 175mm	27 x 13mm	1000kg	\$169.00
EC-G100CS	1000 x 175mm	27 x 13mm	1000KG	\$205.00

EHOMA QUICK ACTION FORGED STEEL F CLAMPS

- Ratchet type lever prevents
- overloading & resists
- vibration
- For high pressure, fast action clamping purposes



Ehoma and a second contract of the contract

PART NO.	SPAN X DEPTH	RAIL SIZE	CLAMPING Force	PRICE
EC-G16L	160 x 80mm	16 x 7.5mm	300kg	\$95.00
EC-G20L	200 x 100mm	19.5 x 9.5mm	350kg	\$109.00
EC-G30L	300 x 140mm	25 x 12mm	500kg	\$149.00
EC-G40L	400 x 120mm	25 x 12mm	550kg	\$159.00
EC-G50L	500 x 120mm	25 x 12mm	550kg	\$195.00

EHOMA FORGED STEEL C CLAMPS

- Tempered & hot forged steel
- Nickel & chrome plating
- Hardened Acme spindle
- Swivel pad ensures even pressure is applied



• \$69

Ehoma

Ehoma

PART NO.	SPAN X DEPTH	RAIL SIZE	CLAMPING Force	PRICE
EC-BC4	100 x 50mm	19.5 x 9.5mm	900kg	\$69.00
EC-BC5	125 x 65mm	19.5 x 9.5mm	850kg	\$79.00
EC-BC6	150 x 75mm	22 x 10.5mm	1000kg	\$85.00
EC-BC8	200 x 100mm	25 x 12mm	1000kg	\$109.00
EC-BC10	250 x 115mm	27 x 13mm	1200kg	\$129.00
EC-BC12	300 x 125mm	30 x 15mm	1500kg	\$200.00

EHOMA HEAVY DUTY FORGED STEEL F

CLAMPS



- · For heavy duty applications
- · Changeable clamping heads
- Socket drive handle
- Up to 1000mm span available



PART NO.	SPAN X DEPTH	RAIL SIZE	CLAMPING Force	PRICE
EC-GS30C	300 x 140mm	30 x 15mm	1200kg	\$162.00
EC-GS40C	400 x 120mm	30 x 15mm	1200kg	\$179.00
EC-GS50C	500 x 140mm	30 x 15mm	1200kg	\$195.00
EC-GS60C	600 x 120mm	30 x 15mm	1200kg	\$205.00
EC-GS80C	800 x 140mm	30 x 15mm	1200kg	\$265.00
EC-GS100C	1000 x 120mm	30 x 15mm	1200kg	\$295.00

EHOMA PIVOT HANDLE FORGED STEEL F CLAMPS

 The comfortable pivot handle makes it easier to achieve maximum clamping pressure & allows faster clamping in restricted working areas



PART NO.	SPAN X DEPTH	RAIL SIZE	CLAMPING Force	PRICE
EC-REG20C	200 x 100mm	19.5 x 9.5mm	670kg	\$69.00
EC-REG30C	300 x 140mm	25 x 12mm	670kg	\$100.00
EC-REG40C	400 x 175mm	27 x 13mm	700kg	\$150.00
EC-REG60C	600 x 175mm	27 x 13mm	700kg	\$175.00



WELDING MAGNETS

- Industrial grade welding magnets for holding mild steel in welding and installation applications
- Illustration of angles on each magnet



· Economical ferrite magnet encased in durable steel casing & reinforced with rivets











NEW

PART NO.	FORCE	SIZE
TM650-002	25kg	90mm

ITM 50KG. 115MM ARROW WELDING **MAGNET**

· Economical ferrite magnet encased in durable steel casing & reinforced with rivets









 \bigcirc

ITIM

PART NO.	FORCE	SIZE
TM650-005	50kg	115mm

ITM 35KG, 100MM MULTI-ANGLE WELDING MAGNET

Powerful, Compact & Premium grade NdFeB magnets

Multiple angles for a wide range of applications









MULTI-ANGLE



40kg



- Force: 30kg
- Ampage: 500A
- Provides secure magnetic connection to mild steel
- Easy removal with lever



NEW

PART NO.	FORCE	SIZE (DIAMETER)
TM650-050	30kg	86mm

ITM

FORCE

75kg

ITM 75KG. 145MM **ARROW WELDING** MAGNET

· Economical ferrite magnet encased in durable steel casing & reinforced with rivets





PART NO.

TM650-006





SIZE 145mm

\$**34**.95

ITM 15KG, 60MM **MULTI-ANGLE WELDING MAGNET**

- Powerful, Compact & Premium grade NdFeB magnets
- Multiple angles for a wide range of applications
- Set of 2









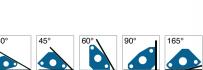




PART NO. **FORCE** SIZE TM650-010 15kg 60mm

ITM 55KG. 150MM **MULTI-ANGLE** WELDING MAGNET

- Powerful, Compact & Premium grade NdFeB magnets
- Multiple angles for a wide range of applications





PART NO.	FORCE	SIZE
TM650-014	55kg	150mm

TM650-012

100mm



WELDING MAGNETS

ITM 30KG, 110MM **SWITCHABLE** WELDING MAGNET

- · Powerful NdFeB magnet
- Turn the magnet OFF when setting up, turn ON when you are ready to work
- Ideal for round and square tubing, angle and flat stock
- Easy to clean. Simply turn OFF and wipe!









PART NO.	FORCE	SIZE
TM650-020	30kg	110mm

ITM 30KG, 110MM **MULTI-ANGLE SWITCHABLE** WELDING MAGNET

- Powerful NdFeB magnet
- Turn the magnet OFF when setting up, turn ON when you are ready to work
- Easy to clean. Simply turn OFF and wipe!













PART NO.	FORCE	SIZE
TM650-024	30kg	110mm

ITM 35KG, 110MM INSIDE & OUTSIDE WELDING MAGNETS

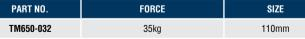
- · Powerful, Compact & Premium grade NdFeB magnets
- 90° corners held from the outside for unobstructed inside welds
- Set of 2











ITM 22KG, 105MM ADJUSTABLE ANGLE **WELDING MAGNET**

- Powerful, Compact & Premium grade NdFeB magnets



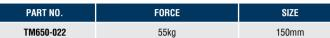
ITM 55KG, 150MM SWITCHABLE WELDING MAGNET

- · Powerful NdFeB magnet
- Turn the magnet OFF when setting up, turn ON when you are ready to work
- Ideal for round and square tubing, angle and flat stock
- Easy to clean. Simply turn OFF and wipe!









ITM 30KG, 84MM INSIDE & OUTSIDE **WELDING MAGNETS**

- Powerful, Compact & Premium grade NdFeB magnets
- 90° corners held from the outside for unobstructed inside welds
- Set of 2













PART NO.	FORCE	SIZE
TM650-030	30kg	84mm

ITM 17KG, 95MM INSIDE & OUTSIDE WELDING MAGNETS

- Powerful, Compact & Premium grade NdFeB magnets
- 90° corners held from the outside for unobstructed inside welds
- Set of 2



\$79

105mm

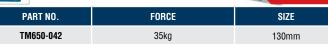




ITM 35KG, 130MM ADJUSTABLE ANGLE WELDING MAGNET

- Powerful, Compact & Premium grade NdFeB magnets
- 20° to 200° adjustable angles
- Inside and Outside holding options







15TH SEPTEMBER TO 31ST DECEMBER



Holemaker

CUTTING TOOLS

HOLEMAKER SPIRAL FLUTE STEP DRILLS



The Titanium Nitride coating significantly increases the tool life by providing the following benefits:

Increased surface hardness to 85HRC.

Ceramic surface, reducing friction by up to 30%.

Especially resistant to cold welding

Suitable for cutting a wide range of materials



\$11

PART NO.	SIZES INCLUDED	OVERALL LENGTH	PRICE
SD4-20MM	4 to 20mm	74.5mm	\$44.00
SD5-25MM	5 to 25mm	83.0mm	\$70.00
SD6-30MM	6 to 30mm	98.0mm	\$120.00
SD7-40.5MM	7 to 40.5mm	115.0mm	\$200.00

HOLEMAKER STRAIGHT FLUTE STEP DRILLS



- The Titanium Nitride coating significantly increases the tool lif
- Increased surface hardness to 85HRC.
- Ceramic surface, reducing friction by up to 30%.
- Especially resistant to cold welding.
- Suitable for cutting a wide range of materials

A	
\$/IN	

Holemaker

FROM

PART NO.	SIZES INCLUDED	OVERALL LENGTH	PRICE
SDST4-12MM	4 to 12mm	65.5mm	\$40.00
SDST4-20MM	4 to 20mm	75.0mm	\$44.00
SDST5-25MM	5 to 25mm	81.8mm	\$70.00
SDST6-30MM	6 to 30mm	97.0mm	\$115.00

HOLEMAKER 3 PIECE 3/8" CARBIDE **BURR SET**

- · Double cut geometry for cutting ferrous metals
- Premium industrial quality carbide burrs

Package includes:

- 3/8" Cylindrical end cut
- 3/8" Cylindrical radius end
- 3/8" Tree shape radius end



PART NO.	DESCRIPTION
CB-SET-03	1/4" Shank Set

HOLEMAKER SPIRAL FLUTE STEP DRILL SET

· The Titanium Nitride coating significantly increases the tool life by providing the following benefits:

- Increased surface hardness to 85HRC.
- Ceramic surface, reducing friction by up to 30%.
- Especially resistant to cold welding.
- Suitable for cutting a wide range of materials

3 Piece Set Includes:

- 1 x SD4-20MM 4 20mm
- 1 x SD5-25MM 5 25mm
- 1 x SD6-30MM 6 30mm



PART NO.	DRILL PER PACK	SET INCLUDES
SDSET-1	3	4-20mm / 5-25mm / 6-30mm

HOLEMAKER STRAIGHT FLUTE STEP DRILL SET

- The Titanium Nitride coating significantly increases the tool life
- Increased surface hardness to 85HRC.
- Ceramic surface, reducing friction by up to 30%.
- Especially resistant to cold welding.
- Suitable for cutting a wide range of materials

3 Piece Set Includes:

- 1 x SDST4-12MM 4 12mm
- 1 x SDST5-25MM 5 25mm
- 1 x SDST6-30MM 6 30mm



Holemaker

PART NO.	DRILL PER PACK	SET INCLUDES
SDSTSET-1	3	4-12mm / 5-25mm / 6-30mm

HOLEMAKER 5 PIECE 3/8" CARBIDE **BURR SET**

- *Holemaker*
- · Double cut geometry for cutting ferrous metals
- · Premium industrial quality carbide burrs

Package includes:

- 3/8" Cylindrical end cut
- 3/8" Cylindrical radius end
- 3/8" Ball shape
- 3/8" Tree shape radius end
- 3/8" Cylindrical aluminium cut



PART NO.	DESCRIPTION
CB-SET-01	1/4" Shank Set
CB6M-SET-01	6mm Shank Set



CUTTING TOOLS

HOLEMAKER 5 PIECE 3/8" & 1/2" CARBIDE **BURR SET**

- · Double cut geometry for cutting ferrous metals
- Premium industrial quality carbide burrs

Package includes:

- 3/8" Cylindrical end cut
- 1/2" Cylindrical end cut
- . 3/8" Cylindrical radius end • 1/2" Cylindrical radius end
- 3/8" Tree shape radius end





Holemaker

\$169

Holemaker

Holemaker

PART NO.	DESCRIPTION	PRICE
CB6M-SET-05	6mm Shank Set	\$169.00
CB-SET-05	1/4" Shank Set	\$185.00

HOLEMAKER COUNTERSINK SET 3 FLUTE, 3 TO 25MM

· 3 Flute high speed steel countersink

Package includes:

- 1 x 3 10.4mm
- 1 x 3 16.5mm
- 1 x 3 25mm



PART NO.	DESCRIPTION
STSET-03	3 Piece, 3 Flute 90 Degree

HOLEMAKER COUNTERSINK SET 3 FLUTE, 3 TO 20.5MM

· 6 Flute high speed steel countersink

Package includes:

- 1 x 3 6.4mm
- 1 x 3 8.4mm
- 1 x 3 10.4mm
- 1 x 3 12.4mm
- 1 x 3 16.5mm
- 1 x 3 20.5mm



PART NO.	DESCRIPTION
STSET-01	6 Piece, 3 Flute 90 Degree

HOLEMAKER COUNTERSINK SET 3 FLUTE, 3 TO 25MM

• 3 Flute high speed steel countersink

Package includes:

- 1 x 3 8.4mm
- 1 x 3 12.4mm
- 1 x 3 20.5mm



Holemaker



PART NO.	DESCRIPTION
STSET-05	3 Piece, 3 Flute 90 Degree

HOLEMAKER COUNTERSINK SET CROSSHOLE. **5 TO 20MM**

• 3 Flute high speed steel countersink

Package includes:

- 1 x 5 10mm
- 1 x 10 15mm
- 1 x 15 20mm





Holemaker Pulling Solutions By ITM®

PART NO.	DESCRIPTION
SWSET-03	3 Piece, 3 Flute 90 Degree

HOLEMAKER TCT HOLESAW SETS





- One-Piece Body Structure
- Safe Stopper Collar
- · 4 different sets available



PART NO.	SIZES INCLUDED	CUTTING DEPTH	PRICE
MCS-SET5	16, 20, 25, 32, & 40mm Diameter	4.5mm	\$199.00
MCS-SET6	16, 20, 25, 32, 40 & 50mm Diameter	4.5mm	\$229.00
MCTR-SET5	16, 20, 25, 32, & 40mm Diameter	25mm	\$249.00
MCTR-SET6	16, 20, 25, 32, 40 & 50mm Diameter	25mm	\$299.00



PNEUMATIC PRODUCTS

ITM 15M RETRACTABLE AIR HOSE REEL

- · Reinforced P.V.C. hose
- Auto lock to any required length
- Auto track guided hose layering system
- Adjustable hose stopper
- Detachable 180° swivel mounting bracket
- Maximum pressure 250PSI



· \$165

PART NO.	HOSE LENGTH	HOSE I.D.
TM300-015	15M	10mm (3/8")

ITM 30M FLOOR HOSE REEL

- Braided P.V.C. hose
- Durable powder coated, steel frame
- Wall mount bracket included
- Bend restrictor extends hose life
- Maximum pressure 300PSI



· \$209

PART NO.	HOSE LENGTH	HOSE I.D.
TM300-030	30M	10mm (3/8")

ITM **PVC AIR HOSE**

- High quality durable non-marking PVC air hose.
- 3/8" (10mm) I.D Hose
- Bend restrictor extends hose life.
- Grease, oil and abrasion resistant.



PART NO.	HOSE LENGTH	FITTINGS	PRICE
TM300-210	10M	NITTO STYLE	\$35.00
TM300-220	20M	NITTO STYLE	\$54.00
TM300-230	30M	NITTO STYLE	\$72.00
TM300-1100	100M	NO FITTINGS	\$155.00
TM300-1200	200M	NO FITTINGS	\$310.00

ITM 20M RETRACTABLE **AIR HOSE REEL**

- Hybrid Polymer High Flex hose
- Superior all-weather flexibility, will not kink, even in extreme temperatures -5°C to 65°C
- High visibility fluro orange hose
- Auto lock to any required length
- Auto track guided hose layering system
- Adjustable hose stopper
- Detachable 180° swivel mounting bracket
- Maximum pressure 250PSI



· \$189

PART NO.	HOSE LENGTH	HOSE I.D.
TM300-020	20M	10mm (3/8")

ITM 20M STEEL RETRACTABLE **AIR HOSE REEL**

- Superior all-weather flexibility. will not kink, even in extreme temperatures -5°C to 65°C
- · Heavy-duty all steel body construction
- High visibility fluro orange hose
- Auto lock to any required length
- Adjustable hose stopper
- Industrial quality 1/4" BSP male fittings





· \$249

PART NO.	HOSE LENGTH	HOSE I.D.
TM300-022	20M	10mm (3/8")

ITM HIGH FLEX AIR HOSE FITTED WITH COUPLERS

- · Hybrid polymer High-Flex hose
- Anti-kink technology, the hose will not kink under pressure
- All weather flexibility -5° to 65°C
- 300psi max. working pressure
- Hi-visibility for safety
- Quick Action Nitto style fittings



PART NO.	HOSE LENGTH	HOSE I.D.	PRICE
TM300-315N	15mm	10mm (3/8")	\$64.00
TM300-330N	30mm	10mm (3/8")	\$99.00
TM300-415	15mm	12mm (1/2")	\$79.00
TM300-430	30mm	12mm (1/2")	\$135.00



PNEUMATIC PRODUCTS

M7 DIGITAL TYRE INFLATOR

- Large, tilted easy to read LCD display with backlight.
- Tough, lightweight aluminium body with composite outer casing.
- · Readings in PSI, BAR and KPA.
- · Impact absorbing bumper.
- Two-stage trigger (inflate & deflate)
- · Durable rubber grip on handle
- Max. Pressure: 200psi (14.0 bar)
- Air Consumption At 100psi: 1.41 cfm
- Inlet: 1/4"
- Made in Taiwan
- Net Weight: 0.49kg



PART NO.	MAX PRESSURE	NOZZLE LENGTH
M7-SB3030	200psi (14 bar)	30cm

M7 30CM HOSE SERVICE STATION STYLE TYRE INFLATOR

- Range: 0 160 psi
- Hold on dual angle nozzle
- · Heavy-duty body and rubber
- bumpers for protection
- · Premium quality
- Made in Taiwan
- · Weight: 1.2kg



PART NO.	MAX PRESSURE	NOZZLE LENGTH
M7-SB501	160psi (14 bar)	30cm

ITM DIAL GAUGE TYRE INFLATOR

- High quality construction with annodized alloy body
- Eas to read dial type gauge with impact resistent rubber cover
- 40cm High flex hard wearing rubber hose
- Readouts: BAR, PSI, KPA & KG/CM2
- Inlet: 1/4" BSP Inlet



PART NO.	MAX PRESSURE	NOZZLE LENGTH
TM340-001	220psi	40cm

M7 DIGITAL TYRE INFLATOR

- Dual angle, extended nozzle
- Large, tilted easy to read LCD display with backlight.
- Tough, lightweight aluminium body with composite outer casing.
- · Readings in PSI, BAR and KPA.
- · Impact absorbing bumper.
- Two-stage trigger (inflate & deflate)
- Durable rubber grip on handle
- · Air Consumption At 100psi: 1.41 cfm
- Inlet: 1/4"
- Made in Taiwan
- · Net Weight: 0.68kg



· \$179

PART NO.	MAX PRESSURE	NOZZLE LENGTH
M7-SB3038	200psi (14 bar)	85cm

M7 ROUND GAUGE TRUCK TYRE INFLATOR

- Gauge size: 100mm
- Tyre valve clip nozzle
- Heavy-duty body and rubber bumpers for protection
- · Premium quality
- Made in Taiwan
- · Weight: 1.14kg



PART NO.	MAX PRESSURE	NOZZLE LENGTH
M7-SB423	220psi	100cm

ITM DIGITAL GAUGE TYRE INFLATOR

- Multi function digital display in psi, bar and kPa
- Automatic shutdown
- 400mm Hard wearing rubber hose
- · Impact protection cover
- Lightweight aluminium construction



\$56

PART NO.	MAX PRESSURE	NOZZLE LENGTH
TM340-002	300psi	40cm

15TH SEPTEMBER TO 31ST DECEMBER



PNEUMATIC PRODUCTS

M7 BENT NOZZLE AIR BLOW GUNS

- · Working Pressure: 75-120 PSI
- Max Pressure: 150 PSI
- Avg. Air Consumption (1/4" Hose): 13cfm
- Avg. Air Consumption (3/8" Hose): 15 CFM



PART NO.	NOZZLE LENGTH	PRICE
M7-JC405	125mm (5")	\$14.50
M7-JC410	250mm (10")	\$21.00
M7-JC412	305mm (12")	\$22.00
M7-JC424	610mm (24")	\$36.00
M7-JC435	890mm (35")	\$44.00

M7 ADJUSTABLE NOZZLE AIR BLOW GUN

- · 360 degree swivel & extended reach
- Ideal for use in hard to reach places
- 165mm to 305mm adjustable nozzle length
- Working Pressure: 90-120 PSI
- Avg Air Consumption (3/8" Hose): 5.0cfm Weight 0.22kg



PART NO.	MAX PRESSURE	NOZZLE LENGTH
M7IC202	220nsi	165mm to 305mm (6-1/2" to 12")

STAR S770 SERIES SUCTION SPRAY GUN

- Pot size: 1000ml
- Includes: Gun, pot, stainless steel nozzle and needle
- A popular conventional high pressure spray gun that provides extremely fine atomisation for the D.I.Y. person to the professional



PART NO.	NOZZLE SIZE	SPRAY PATTERN	PRICE
\$770-11\$	1.5mm	235mm	\$185.00
\$770-21\$	1.7mm	245mm	\$185.00
\$770-31\$	2.0mm	260mm	\$185.00
S770-41S	2.5mm	275mm	\$185.00
\$770-51\$	3.0mm	275mm	\$240.00

NEW

M7 SHORT VENTURI NOZZLE SUPER AIR BLOW

- · Venturi Nozzle delivery 3 times airflow compared with normal blow guns
- Working Pressure: 90-120psi
- Max. Pressure: 230psi
- Avg. Air Consumption With 1/4" Hose: 13.0cfm
- Avg. Air Consumption With 3/8" Hose: 15.0cfm
- Net Weight: 0.6kg



•	^{\$} 65

PART NO.	MAX PRESSURE	NOZZLE LENGTH
M7-JC602	230psi	50mm (2")

M7 VENTURI NOZZLE SUPER AIR BLOW GUNS

- Venturi Nozzle delivery 3 times airflow
- Working Pressure: 75-120 PSI
- Max Pressure: 150 PSI
- Avg. Air Consumption (1/4" Hose): 13 CFM
- Avg. Air Consumption (3/8" Hose): 15 CFM
- Net Weight: 0.34kg



PART NO.	NOZZLE LENGTH	PRICE
M7-JC640	1016mm (40")	\$125.00
M7-JC680	2032mm (80")	\$205.00

STAR S-106 SERIES GRAVIT FEED GUNS

- Pot size: 600ml
- Includes: Gun, pot, stainless steel nozzle and needle
- Provides constant paint flow at lower pressures, and extremely fine atomisation



PART NO.	NOZZLE SIZE	SPRAY PATTERN	PRICE
S106-141G	1.4mm	250mm	\$220.00
S106-201G	2.0mm	270mm	\$220.00
\$106-251G	2.5mm	270mm	\$235.00
\$106-281G	2.8mm	270mm	\$235.00



PNEUMATIC PRODUCTS

ITM AIR FILTER REGULATORS

- · Sintered bronze filter element
- · Max input pressure: 175 psi
- Max output pressure: 145 psi
- 80ml drain capacity
- · Includes mounting bracket



PART NO.	PORT SIZE	DRAIN STYLE	MAX. FLOW	PRICE
TM340-012	1/4"	Semi-Auto	1750L/min	\$74.00
TM340-014	1/2"	Automatic	3000L/min	\$125.00

ITM SUCTION FEED GENERAL PURPOSE SPRAY GUN

- 2.0mm stainless-steel nozzle
- Adjustable air and paint flow control
- Lightweight aluminium body
- 1000ml Aluminium cup
- 50psi Required Pressure
- 150L/min Air Consumption
- 1/4" BSP air inlet



PART NO.	NOZZLE SIZE	SPRAY PATTERN
TM340-901	2.0mm	160 - 240mm

ITM GRAVITY FEED GENERAL PURPOSE SPRAY GUN

- 2.0mm stainless-steel nozzle
- Adjustable air and paint flow control
- · Lightweight aluminium body
- 600ml Plastic pot
- 160 220mm Pattern width
- 50psi Working pressure
- 1/4" BSP air inlet



PART NO.	RT NO. NOZZLE SIZE SPRAY PATTER	
TM340-903	2.0mm	160 - 220mm

STAR SUCTION FEED TOUCH UP GUN

- Pot size: 250ml
- Includes: Gun, pot, stainless steel nozzle and needle
- Ideal for custom designing, auto touch-up work, detail spray work and stencil spraying



PART NO.	NOZZLE SIZE	SPRAY PATTERN
SJ108	1.4mm	120mm

ITM SUCTION FEED PROFESSIONAL SPRAY GUN

- Includes 1.4mm and 2.0mm stainless steel nozzles
- Provides a professional quality paint finish
- Adjustable air and paint flow control
- · Lightweight aluminium body
- 1000ml Aluminium cup
- 1/4" BSP air inlet



PART NO.	NOZZLE SIZE	SPRAY PATTERN
TM340-902	1.4 & 2.0mm	160 - 240mm

ITM GRAVITY FEED PROFESSIONAL SPRAY GUN

- Includes 1.4mm & 2.0mm stainless-steel nozzles
- Provides a professional quality paint finish
- Adjustable air and paint flow control
- Lightweight aluminium body
- 600ml Plastic pot
- 160 200mm pattern width
- 50psi Working pressure
- 1/4" BSP air inlet



PART NO.	NOZZLE SIZE	SPRAY PATTERN
TM340-904	1.4 & 2.0mm	160 - 200mm



M7 1/2" DRIVE AIR IMPACT **WRENCH**

- · Heavy Duty Twin Hammer
- Lightweight, only 2.1kg
- Low noise level, only 85dB
- Powerful, 1088Nm (800ft-lb) max torque
- 19mm Bolt capacity





PART NO.	SQUARE DRIVE	OVERALL LENGTH
M7-NC4299Q	1/2"	194mm

M7 1/2" DRIVE AIR MINI IMPACT WRENCH

- · Jumbo hammer type
- · Lightweight, only 1.6kg
- Compact size, only 115.5mm length
- Low noise level, only 85dB
- · Powerful, 680Nm (500ft-lb) max torque
- 16mm Bolt capacity



PART NO.	SQUARE DRIVE	OVERALL LENGTH
M7-NC4610Q	1/2"	115.5mm

M7 1/2" DRIVE AIR **IMPACT WRENCH**

- · Lightweight, only 1.7kg
- Powerful, 1650Nm (1200ft-lb) Max Torque
- Extra heavy duty twin hammer
- Value for money, high quality & specs
- 25mm Bolt capacity
- Magnesium composite body
- Patented EZ grease anvil, ensuring maximum power is easily maintained





PART NO.	SQUARE DRIVE	OVERALL LENGTH
M7-NC4255QH	1/2"	179mm

M7 1/2" DRIVE AIR **IMPACT WRENCH**

- · Lightweight, only 1.8kg Compact size, only 141mm length
- Powerful, 1000Nm (1356ft-lb) Max torque
- 25mm Bolt capacity
- Extra heavy duty twin hammer



PART NO.	SQUARE DRIVE	OVERALL LENGTH
M7-NC4256Q	1/2"	141mm

M7 3/4" DRIVE AIR **IMPACT WRENCH**

- Heavy-duty, long durability
- Lightweight, only 2.68kg
- Low noise level, only 83dB
- Powerful, 1650Nm (1200ft-lb) Max torque
- Compact metal body, only 171mm length
- 25mm Bolt capacity
- Patented EZ grease anvil, ensuring maximum power is easily maintained

EASY GREASE



ANVIL SEKIES	CONTAIN
PART NO.	SQUARE DRIVE

PART NO.	SQUARE DRIVE	OVERALL LENGTH
M7-NC6236QH	3/4"	171mm

M7 3/4" DRIVE AIR IMPACT WRENCH, COMPOSITE



Low noise level, only 85dB

- Very powerful, 1900Nm (1400ft-lb) Max torque!
- Compact Only 198mm Length
- 25mm Bolt capacity
- Patented EZ grease anvil, ensuring maximum power is easily maintained



EASY GREASE ANVIL SERIES CONTAIN

PART NO.	SQUARE DRIVE	OVERALL LENGTH
M7-NC6255QH	3/4"	179mm



M7 SUPER DUTY 3/4" AIR IMPACT WRENCH

- Spring mounted rotor blades for extra durability
- Magnesium housing
- Lightweight composite body, only 3.0kg!
- Low noise level, only 88dB
- Powerful, 2000Nm (1500ft-lb) Max
- Super Duty, designed for the commercial tyre industry
- 30mm Bolt capacity



PART NO.	SQUARE DRIVE	OVERALL LENGTH
M7-NC6266	3/4"	205mm

M7 1" AIR **IMPACT WRENCH**

- New twin hammer type
- Bolt Capacity: 1-1/4" (30mm)
- Torque Range: 200-1300 ft-lb / 271-1762 Nm
- Max Torque at 5 seconds: 1500 ft-lb / 2034 Nm
- Free Speed: 4800 RPM
- Air Requirement: 5.4 CFM / 90 PSI / 3/8" Inlet
- Net Weight: 5kg
- Sound Pressure: 92dBA
- Vibration Level: 6.1m/s²



PART NO.	SQUARE DRIVE	OVERALL LENGTH
M7-NC8217	1"	222mm

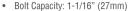
M7 AIR DRILL 1/2" CHUCK

- Keyless chuck
- Reversible
- Free speed: 800rpm
- Length: 210mm
- Quiet, only 83dB
- Net weight: 1.7kg



PART NO.	CHUCK SIZE	OVERALL LENGTH
M7-QE841	1/2" (13mm)	210mm

M7 3/4" D HANDLE AIR IMPACT WRENCH



- Torque Range: 200-1400 ft-lb / 271-1898 Nm
- Max Torque at 5 seconds: 1500 ft-lb / 2034 Nm
- Free Speed: 6000 RPM
- Air Requirement: 6.34 CFM / 90 PSI / 1/4" Inlet
- Overall Length: 320mm
- Net Weight: 5.7kg
- Sound Pressure: 106dBA
- Vibration Level: 3.3m/s²



PART NO.	SQUARE DRIVE	OVERALL LENGTH
M7-NC6218	3/4"	320mm

M7 1" D HANDLE AIR IMPACT **WRENCH**

- · Twin hammer type
- D handle
- Pin less type
- Outside trigger
- Bolt Capacity: 1-7/16" (36mm)
- Torque Range: 200-2000 ft-lb / 271-2710 Nm Max Torque at 5 seconds:
- 2400 ft-lb / 3250 Nm
- Free Speed: 4000 RPM Air Requirement: 10 CFM / 90 PSI / 1/2" Inlet
- Net Weight: 12.1kg
- Sound Pressure: 100dBA
- Vibration Level: 10m/s²



OVERALL LENGTH **SQUARE DRIVE** PART NO. M7-NC8252 390mm

M7 EXTRA HEAVY DUTY AIR ANGLE





- 1.3hp motor for stall resistance
- · One-piece housing reduces maintenance costs
- Heavy-duty air cooled spiral gears and double bearings for durability
- Swivel guard on 125mm
- Grinding wheel not included
- Imperial spindle models also available
- Free speed: 11000rpm



PART NO.	DIAMETER	SPINDLE	PRICE
M7-QB7114M	100mm	M10x1.5	\$570.00
M7-QB7215M	125mm	M14x2.0	\$599.00



M7 BELT SANDER ADJUSTABLE ANGLE HEAD

- Sander arm can be adjusted to provide a 'dog leg' shape
- Free Speed: 16,000rpm
- Air Requirement: 4.0cfm / 90psi / 1/4" Inlet
- · Net Weight: 1.4kg
- Sound Pressure: 88 dBA
- Vibration Level: 1.3m/s²



PART NO.	BELT SIZE	OVERALL LENGTH
M7-QB322RC	20 x 520mm	430mm

M7 BELT SANDERS

- Superb quality pneumatic belt sander
- Free Speed: 16000 RPM
- Air Requirements: 4 CFM / 90 PSI / Inlet: 1/4"
- Sound Pressure: 88 dBA



PART NO.	BELT SIZE	OVERALL LENGTH	PRICE
M7-QB321	10 x 330mm	320mm	\$355.00
M7-QB322	20 x 520mm	430mm	\$510.00
M7-QB324	12.7 x 610mm	455mm	\$455.00

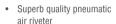
M7 16MM STROKE HYDRAULIC AIR RIVETER

- Nozzle sizes: 2.4, 3.2, 4.0, 4.8mm
- 4.8mm (3/16") Aluminium
 & steel rivet capacity
- 4.0mm (5/32") Stainless rivet capacity
- Stroke length: 16mm
- Net weight: 1.5kg
- Traction power: 2303 lbf



PART NO.	STROKE LENGTH	RIVET CAPACITY
M7-PA301	16mm	2.4-4.8mm

M7 14MM STROKE HYDRAULIC AIR RIVETER





- 6.4mm (1/4") Aluminium & steel rivet capacity
- 4.8mm (3/16") Stainless rivet capacity
- · Traction power: 3534 lbf



PART NO.	STROKE LENGTH	RIVET CAPACITY
M7-PA201	14mm	2.4-6.4mm

M7 AIR SAW SET

- · Quick change saw blade holder
- 5-piece file set and 12 saw blades are included
- Adjustable guard / guide controls depth of cut precisely

Package includes:

- Air saw tool
- 6pc 24TPI saw blades
- · 6pc 32TPI saw blades
- 5pc File set
- Mini oiler 1/4"



PART NO.	QUANTITY	NET WEIGHT
M7-QD291N	21 PIECE SET	0.6kg

M7 AIR HAMMER SET

- Shank Type: Round
- Blows Per Minute: 3200BPM
- Air Requirements: 4 CFM / 90 PSI
- Inlet: 1/4"
- Net Weight: 1.7kg
- Sound Pressure: 98 dBA
- Vibration Level: 12.3m/s²

7 Piece Set Includes:

- 1pc Air hammer (M7-SC211C)
- · 5pcs Chisel kit
- · 1pc Spring retainer
- Blow Mould Case



PART NO.	SHANK SIZE	OVERALL LENGTH
M7-SC0517C	10.2mm (0.401")	175mm



M7 AIR NEEDLE SCALER

- Stroke Length: 32mm
- Blows Per Minute: 5500BPM
- Air Requirements: 3 CFM / 90 PSI
- Inlet: 1/4"
- Net Weight: 1.3kg
- Sound Pressure: 86 dBA
- Vibration Level: 7.67m/s²



PART NO.	NEEDLE SIZE	OVERALL LENGTH
M7-SN1288	3mm x 123mm (12 per set)	290mm

M7 AIR PISTOL NEEDLE SCALER

- · Stroke Length: 33mm
- Blows Per Minute: 3700BPM
- Air Requirements: 15 CFM / 90 PSI
- Inlet: 1/4"
- Net Weight: 2.8kg
- Sound Pressure: 97 dBA
- Vibration Level: 9.7m/s²



\$549

PART NO.	NEEDLE SIZE	OVERALL LENGTH
M7-SN2110	3mm x 180mm (19 per set)	330mm

M7 COMPACT AIR DIE GRINDER

- Safety lever throttle
- Collet Size: 1/4" & 1/8"
- Free Speed: 25000 RPM
- · Air Requirements: 10 CFM / 90 PSI
- Inlet: 1/4"
- Rated Power:0.3HP
- Net Weight: 0.38kg
- Sound Pressure: 81.5 dBA
- Vibration Level: 1.8m/s²



· \$159

PART NO.	COLLET SIZE	OVERALL LENGTH
M7-QA111B	1/4" & 1/8"	155mm

M7 STANDARD AIR DIE GRINDER



- Free Speed: 20000 RPM
- Air Requirements: 10 CFM / 90 PSI
- Inlet: 1/4"
- Rated Power:0.9HP
- Net Weight: 0.65kg
- Sound Pressure: 75.7 dBA
- Vibration Level: 0.8m/s²



PART NO.	COLLET SIZE	OVERALL LENGTH
M7-QA211B	1/4" & 1/8"	190mm

M7 90° ANGLE HEAD AIR DIE GRINDER

- 90° angle head.
- Safety lever throttle
- · Free Speed: 19000 RPM
- Air Requirements: 10 CFM / 90 PSI
- Inlet: 1/4"
- Overall Length: 160mm
- Rated Power:0.3HP
- Net Weight: 0.51kgSound Pressure: 74.4 dBA
- Vibration Level: 1.7m/s²



PART NO.	COLLET SIZE	OVERALL LENGTH
M7-QA611B	1/4" & 1/8"	160mm

M7 EXTENDED AIR DIE GRINDER

- Extended air die grinder
- · Safety lever throttle
- Collet Size: 1/4" & 1/8"
- Free Speed: 25000 RPM
- Air Requirements: 10 CFM / 90 PSI
- Inlet: 1/4"
- Overall Length: 280mm
- · Rated Power:0.3HP
- Net Weight: 0.63kg
- Sound Pressure: 81.5 dBA
- Vibration Level: 1.8m/s²



PART NO.	COLLET SIZE	OVERALL LENGTH
M7-QA315B	1/4" & 1/8"	280mm



M7 RANDOM ORBITAL AIR SANDER



- Self generated vacuum
- Free Speed: 10000RPM
- · Air Requirements: 3 CFM / 90 PSI
- Inlet: 1/4"
- Overall Length: 157mm
- · Rated Power:0.24HP
- Net Weight: 0.68kg
- Sound Pressure: 81.6 dBA
- Vibration Level: 7.1m/s²



The state of the s	
	· \$335

PART NO.	PAD DIAMETER	ORBIT
M7-QB55602	150mm (6")	5mm

ITM 1/2" DRIVE STANDARD IMPACT SOCKET RAIL SET

- · Chrome Molybdenum Steel (Cr-Mo), hardened and tempered
- Includes rail



 4
SGO
TUS

\$105

PART NO.	INCLUDES	
TM371-001	11pc, 10, 12, 13, 14, 15, 17, 18, 19, 21, 22, 24mm	

M7 1/2" DRIVE IN-HEX IMPACT SOCKET SETS





PART NO.	DRIVE Size	SET CONTENTS	PRICE
M7-MB44008M	1/2"	6, 7, 8, 10, 12, 14, 17, 19mm	\$105.00
M7-MB44008S	1/2"	1/4". 5/16". 3/8". 7/16". 1/2". 9/16". 5/8". 3/4"	\$105.00

M7 COMPOSITE BODY ENGINE CLEANING GUN



• Inlet: 1/4"

Net Weight: 0.5kg



• \$94

PART NO.	MAX PRESSURE	CUP CAPACITY
M7-SX1615	170psi	1L

ITM 1/2" DRIVE DEEP IMPACT SOCKET RAIL SET

- · Chrome Molybdenum Steel (Cr-Mo), hardened and tempered
- Includes rail



• \$**99**

PART NO.	INCLUDES		
TM371-002	11pc, 10, 12, 13, 14, 15, 17, 18, 19, 21, 22, 24mm		

M7 1/2" DRIVE SOCKET SETS METRIC

· Blow mould case



FROM	
• \$84	

PART NO.	DRIVE Size	Style	SET CONTENTS	PRICE
M7-MB44014M	1/2"	Standard	10, 11, 12, 13, 14, 15, 16, 17, 18, 19, 21, 22, 26, 27mm	\$84.00
M7-MB45010M	1/2"	Deep	10, 11, 12, 13, 14, 15, 16, 17, 18, 19, 21, 22, 26, 27mm	\$110.00



IMPACT SOCKETS







PART NO.	DRIVE Size	SET CONTENTS	PRICE
M7-MB66006M	3/4"	12, 14, 17, 19, 22, 24mm	\$145.00
M7-MB66006S	3/4"	1/2", 9/16", 5/8", 3/4", 7/8", 1"	\$209.00

M7 IN-HEX BALL END IMPACT SOCKET SETS

Blow Mould Case



· \$209

PART NO.	DRIVE SIZE	SET CONTENTS	PRICE
M7-MB47010M	1/2"	6, 7, 8, 10, 12, 14, 15, 17, 18 & 19mm	\$209.00
M7-MB67006M	3/4"	14, 17, 19, 21, 24, 27mm	\$429.00

M7 TORX®
IMPACT
SOCKET SETS

Blow Mould Case

FROM
S99

PART NO.	DRIVE SIZE	SET CONTENTS	PRICE
M7-MB46008R	1/2"	T30, T40, T45, T47, T50, T55, T60, T70	\$99.00
M7-MB46010R	1/2"	T20, T25, T27, T30, T40, T45, T50, T55, T60, T70	\$119.00

M7 11 PIECE IMPACT ACCESSORY SET

Impact Adaptors:

• 1/4" F x 3/8" M, 3/8" F x 1/4" M, 3/8" F x 1/2" M, 1/2" F x 3/8" M, 1/2" F x 3/4" M, 3/4" F x 1/2" M, 3/4" F x 1" M and 1" F x 3/4" M

Impact Universal Joints:

• 1/4" Drive, 3/8" Drive and 1/2" Drive



PART NO.	DESCRIPTION	
M7-ME011N	11 Piece, Impact Adaptor & Universal Joint Set	

M7 3/4" DRIVE DEEP SOCKET SETS

· Blow mould case



PART NO.	DRIVE Size	SET CONTENTS	PRICE
M7-MB65008M1	3/4"	21, 23, 24, 27, 30, 32, 36, 41mm	\$239.00
M7-MB65008S	3/4"	1", 1-1/16", 1-1/8", 1-1/4",1-5/16", 1-3/8", 1-7/16", 1-1/2"	\$249.00

M7 1" DRIVE DEEP IMPACT SOCKET SET

- · Blow mould case
- 8 Piece,
- 27, 30, 32, 36, 38, 41, 46, 50mm



PART NO.	DESCRIPTION	
M7-MB85008M	8 Piece, Impact Deep Socket Set 27 - 50mm	



AIR TOOLS

M7 1/2" DRIVE COMPOSITE **IMPACT WRENCH**

- · Aluminium composite material construction
- Heavy duty twin hammer mechanism.
- 3 Torque settings
- Soft rubber grip & ergonomic design
- Max torque: 850Nm (625ft/lb)
- Free speed: 6800rpm
- Average air consumption: 190 L/min
- Air inlet: 1/4"
- Weight: 2.5kg



· \$210

PART NO.	SQUARE DRIVE	OVERALL LENGTH
TM340-136	1/2"	210mm

ITM AIR DIE GRINDER

- Ultra compact design with soft rubber grip
- Rear 4-speed regulator
- 360° Adjustable exhaust
- Free Speed: 25,000rpm
- Average Air Consumption: 113 L/min
- Air inlet: 1/4"
- Weight: 0.39kg



PART NO.	COLLET SIZE	OVERALL LENGTH
TM340-312	1/4"	173mm

ITM ANGLE HEAD DIE GRINDER

- Ultra compact design with soft rubber grip
- Right angle head for working in confined areas
- Rear 4-speed regulator
- 360° adjustable exhaust
- Free Speed: 20,000rpm
- Air inlet: 1/4" Weight: 0.5kg



PART NO.	COLLET SIZE	OVERALL LENGTH
TM340-322	1/4"	180mm

M7 3/4" DRIVE COMPOSITE **IMPACT WRENCH**

- Aluminium composite material construction
- Heavy duty twin hammer mechanism
- 3 Torque settings
- Soft rubber grip & ergonomic design
- Max torque: 1200Nm (885ft/lb)
- Free speed: 4200rpm
- Average air consumption: 190 L/min
- Air inlet: 3/8"
- · Weight: 4.3kg



· \$460

PART NO.	SQUARE DRIVE	OVERALL LENGTH
TM340-145	3/4"	255mm

ITM AIR DIE **GRINDER KIT WITH CARBIDE BURRS**

- Ultra compact design with soft rubber grip
- Rear 4-speed regulator
- 360° adjustable exhaust

Includes:

- 3/8" Cylindrical End Cut Carbide Burr (CB-SB3)
- 3/8" Oval Shape Carbide Burr (CB-SE3)
- 3/8" Tree Shape -Radius End Cut Carbide Burr (CB-SF3)



\$105

PART NO.	COLLET SIZE	OVERALL LENGTH
TM340-312KIT3	1/4"	173mm

ITM 3" CUTTING WHEEL CUT **OFF TOOL**

- Compact ergonomic design with soft rubber grip
- 360° rotatable metal guard
- Rear 4-speed regulator
- 360° adjustable exhaust
- Free Speed: 20,000rpm
- Average Air Consumption: 141 L/min
- Air inlet: 1/4"
- Weight: 0.84kg
- Disc Bore Size: 3/8'



PART NO. **CUTTING WHEEL OVERALL LENGTH** TM340-502 75mm (3") 208mm



AIR TOOLS

ITM HYDRAULIC RIVETER

- Convenient one hand operation
- Set rivets up to 4.8mm in steel & aluminium and 4.0mm stainless steel
- 4 interchangeable nose pieces provided 2.4mm to 4.8mm
- Nose pieces to suit rivets: 2.4mm, 3.2mm, 4.0mm, & 4.8mm
- Stroke length: 16mm
- Traction power: 3,086lb (1400kg)
- · Max. Capactiy 4.8mm
- · Working pressure: 90 PSI
- Weight: 1.42kg



PART NO.	STROKE LENGTH	WEIGHT
TM340-802	16mm	1.42kg

ITM 190MM AIR HAMMER

- · Alloyed steel barrel and heat treated piston
- · Built in power regulator and trigger control
- Ergonomic design with soft rubber grip
- Includes 5 piece
- chisel setBlows Per Minute: 3,000 BPM
- Stroke Length: 66mm
- · Chisel Shank: 10.2mm
- Average Air Consumption: 155 L/min
- Air Inlet: 1/4"
- · Weight: 2.2kg



PART NO.	BORE DIAMETER	OVERALL LENGTH
TM340-404	19.05mm	260mm

ITM 1/2" AIR DRILL KEYLESS CHUCK

- Ergonomic design with soft rubber grip.
- Quick change keyless chuck.
- Heavy duty full caged gear system for increased tool life.
- · Forward / reverse control.
- Adjustable auxiliary handle with rubber grip.
- Free Speed: 700rpm
- Average Air Consumption: 184 L/min
- Air inlet: 1/4"
- Weight: 1.66kg



· \$115

PART NO.	CHUCK SIZE	OVERALL LENGTH
TM340-734	1/2"	208mm

ITM AIR NEEDLE SCALER

- · Heavy-duty metal construction for durability
- · Compact, lightweight & ergonomic design
- · Needle quantity: 12
- Blows Per Minute: 2,800 BPM
- Stroke Length: 24mm
- Average Air Consumption: 57 L/min
- · Length: 315mm
- Air Inlet: 1/4"



PART NO.	NEEDLE SIZE	WEIGHT
TM340-414	125mm x 3.0mm	1.1kg

ITM 3/8" AIR DRILL KEYLESS CHUCK

- Ergonomic design with soft rubber grip
- · Quick change keyless chuck
- Heavy duty full caged gear system for increased tool life
- Forward / reverse control
- · Adjustable auxiliary handle with rubber grip
- Free Speed: 2,200rpm
- · Average Air Consumption: 155 L/min
 - Air inlet: 1/4"
- Weight: 1.48kg



· \$105

PART NO.	CHUCK SIZE	OVERALL LENGTH
TM340-724	3/8"	185mm

ITM 150MM (6") DUAL ACTION SANDER

- · Ergonomic design with soft rubber grip
- · Tool-less pad release mechanism
- Dual action motion creates swirlfree finishes
- Exhaust directs air away from workpiece
- Hook n Loop backing allows for quick change of sanding disc
- Free Speed: 10,000rpm
- Average Air Consumption: 141 L/min
- Air inlet: 1/4"



• \$105

PART NO.	SANDING PAD	WEIGHT
TM340-602	150mm (6")	1.83kg

15TH SEPTEMBER TO 31ST DECEMBER





from 15° to 30° in 1° increments to sharpen every knife you own

 320 grit & 600 grit diamond plates to quickly restore a sharp edge, and a fine grit ceramic stone to hone an incredibly keen edge on any knife.



WSBCHPAJ-I Pred
WORK SHARP
WHETSTONE KNIFE

PART NO.

SHARPENER

- The Whetstone Knife Sharpener is an angle guided, dual-grit sharpening water stone for knives and fine edge tools
- Premium 1000 grit and 6000 grit aluminium oxide sharpening stone creates incredibly sharp edges
- Sharpening base provides a stable platform and increased water control for less mess and faster clean up
- · 17° and 20° removeable sharpening guides



PART NO.	DESCRIPTION
WSBCHWHT-I	Whetstone Knife Sharpener

WORK SHARP MK2, ELECTRIC KNIFE

- SHARPENER

 240V Flexible Belt Sharpener
- Quickly toggle between the 25° angle
- Scratch resistant leather linings to protect blade faces
- Two-speed motor, low speed gives more control when sharpening a knife yet still provides all the power you need for heavier sharpening and grinding tasks on tools like lawnmower blades, axes and other common lawn & garden tools



WORK SHARP. SHARPENERS

PART NO.	DESCRIPTION
WSKTS2-I	Knife & Tool Sharpener Mk. 2

WORK SHARP PRECISION ADJUST KNIFE SHARPENER - ELITE

 Includes the Precision Adjust Sharpener & Upgrade Kit in one bundle.

 Includes 220, 320, 400, 600, & 800 grit diamond plates, ceramic plate, leatherstrop, and ceramic rod for serrations

 Carry case and storage rack



PART NO.	DESCRIPTION	
WSBCHPAJ-ELT	Precision Adjust Knife Sharpener - Elite	

WORK SHARP BENCHSTONE KNIFE SHARPENER

- Medium and fine grit diamond plates quickly restore a sharp edge, while the fine grit ceramic stone creates an incredibly keen edge on any knife
- The angle guided abrasive follows the curve of the blade
 making manual sharpening faster, easier and more precise than ever
- · 20° and 25° sharpening guides



PART NO.	DESCRIPTION
WSBCHBSS-I	Benchstone Knife Sharpener

WORK SHARP KEN ONION EDITION ELECTRIC KNIFE SHARPENER

- · 240V Electric knife sharpener
- The 3/4" x 12" premium, flexible engineered abrasive belts sharpen virtually any shape or type of knife

 The all and the shape of the shape of
- The sharpening guide is fully adjustable in 1° increments from 15° to 30°
- Variable speed control 6000 -14000rpm



WORK SHARP

PART NO.	DESCRIPTION
WSKTS-KO	Knife Sharpener Ken Onion Edition

LOCAL DISTRIBUTOR